


Proudly made in the USA Since 1903

York means a huge variety of products, the best quality, and fast consistent delivery.

ated U.S. manufacturer for over a century.





TELESCOPE CASUAL FURNITURE knows that designers work tirelessly on their efforts to create the best outdoor furniture experience for their customers, to remain relevant and to answer the demands of the growing category. Telescope has a proud tradition of creating new and original designs that have shaped the industry over our 122 years in business. We will continue to make every effort to protect our intellectual property rights, including the patents listed below and many other patents pending. In doing so, this helps us to continue to produce the great, Made-in-USA furniture you have come to know and love.

PATENT PROTECTION Telescope products are protected by the following U.S. patents:

7,363,930 / 8,230,869 / 8,302,616 / D-704,463 / D-711,661 / D-714,564 / D-716,069 / D-734,047 / D-749,335 / D-778,633 / 10,609,994 / 10,603,813 / D-876,855 / D-893,206 / D-910,357 / D-876,811 / 10,973,329 / 11,266,246 / D-927,216 / 11,518,063 / D-957,854 / D-961,314 / D-961,283 / D-1,040,978 and additional patents pending.

Table of Contents



SLING FEATURES & BENEFITS 4-5



SLING COLLECTIONS 6-17



SLING & PADDED SLING FABRIC SELECTION 18-22



STRAP FEATURES & BENEFITS 24



STRAP COLOR SELECTION 24



STRAP
COLLECTION 25



POLYMER/ALUMINUM FEATURES & BENEFITS 26-27



POLYMER/ALUMINUM COLLECTIONS 28-31



CUSHION FEATURES & BENEFITS 32-33



CUSHION COLLECTIONS 34-40



CUSHION FABRIC SELECTION 41-42



PATIO HEATER 43-44



FIRE TABLES 45-47



TRASH/TOWEL RECEPTACLE 47



UMBRELLA FEATURES & BENEFITS 48



UMBRELLAS & BASES 49-51



FURNITURE ACCESSORIES 51



OBSCURE ACRYLIC TABLE 52



VALUE HAMMERED MGP TOP TABLES 52-53



MGP TOP SLAT TABLES 53-55



MGP DASH TOP TABLES 56-58



RUSTIC POLYMER TOP TABLES 58-61



ORIGINS TOP TABLES 61-62



MAINTENANCE, WARRANTY & SERVICE 64-65

HIGH PERFORMANCE POWDERCOAT FINISHES

WHAT IS AAMA 2604?





- Our Super Durable Powdercoat Finisher meet and exceed the strict performance requirements of the MA 2604 specification.
- The criteria & rigorous testing requirements are established by the FGIA (Fenestration & Glazing Industry and nce), former, known as the American Architectural Manufacturers Association (AAMA).
- at least 5x the weathering performance of a standard polyester powdercoat.
- Our powdercoat finishes were required to pass over 20 AAMA 2604 certification tests, below is a list of key AAMA standards and tests:

HUMIDITY RESISTANCE SALT SPRAY RESISTANCE FLORIDA EXPOSURE COLOR RETENTION 3000 HOURS 3000 HOURS 5 YEARS DELTA E <5

POLYMER YOU CAN CLEAN! OUR MGP IS CLEANABLE UNLIKE THE OTHERS!



OUR RESIN

SOLID RESIN 0% POROSITY

- CLEANABLE
- NONPOROUS SOLID RESIN
- CONSISTENT SURFACE FINISH
- WILL NOT ABSORB WATER
- RESISTANT TO MOST CHEMICALS
- WILL NOT CRACK, SEPARATE OR FADE IN ANY OUTDOOR ENVIRONMENT
- PRESENTS NO FIRE HAZARD
- MADE FROM ONLY FDA APPROVED RESINS

THEIR RESIN



COMPETITORS FOAMED RESIN

- POROUS FOAMED RESIN
- TRAPS OIL AND DIRT PARTICLES
- FOAMING ADDS AREAS WHERE MILDEW AND DIRT CAN PENETRATE THE SURFACE
- DIFFICULT TO FULLY CLEAN

FEATURES & BENEFITS SLING

SLING COLLECTIONS ON PP. 4-23













P10 Kona

PF0 Storm



Graphite



SLING PRODUCTS BY STYLE * notates item is chat height or lower

DINING ARM CHAIRS

Leeward (p.6) 9530 MGP 90J0 Rustic



Leeward (p.6) 9410 MGP 90B0 Rustic



St. Catherine (p.9) HH30 MGP H030 Rustic



HH70 MGP H070 Rustic



St. Catherine (p.9) Belle Isle (p.11) L010



Belle Isle (p.11) L040



Belle Isle (p.11) L070



Tribeca (p.13) 1T70



Aruba (p.14)

7A00



Aruba (p.14) 7A70



Gardenella (p.15) 7670



Adirondack (p.17) 9A70*



Wexler (p.8) 6W70 MGP * X070 Rustic*



Kendall (p.12) 9K40 *



Gardenella (p.15) 7610*

CAFÉ/BISTRO CHAIRS



Leeward (p.6) Dune (p.7) 9500 MGP 90F0 Rustic



Leeward (p.6) Dune (p.7)



Bazza (p.10) 7010



Bazza (p.10) Z050



Kendall (p.12)

9K10



Kendall (p.12) Bazza (p.10)

9K50



Aruba (p.14) 7A10



Aruba (p.14)

5A10



Gardenella (p.15) 81.60

PORCH ROCKERS



Leeward (p.6) 9550 MGP 90M0 Rustic



Wexler (p.8) 6W30 MGP * X030 Rustic *

OTTOMANS





Belle Isle (p.11) Adirondack (p.17) L000 9A00



TEXTURED POWDERCOAT FRAME COLOR OPTIONS



TWO & THREE SEATERS



& BAR CHAIRS



CHAISES



Leeward MGP Sling

Marine Grade Polymer (MGP) / Aluminum Frame • Choice of MGP or Rustic Polymer Arms • Stainless Hardware • Available in Sling & Mesh Padded Sling (see p. 22) • Available in Acrylic Padded Sling (see pp. 20-21)





9410 Arm Chair w/ MGP Arms 29"Wx38.5"Hx28.5"D Item Weight: 24lbs



9500 Stacking Café Chair w/ MGP Arms 28.5"Wx34"Hx26"D Item Weight: 17lbs



9530 Supreme Arm Chair w/ MGP Arms 29"Wx44.25"Hx28.5"D Item Weight: 26lbs



9550 Supreme Rocker w/ MGP Arms 29"Wx44"Hx31"D Item Weight: 29lbs



9580 Balcony Height Swivel Arm Chair w/ MGP Arms 28"Wx45"Hx26.5"D Item Weight: 27lbs



9590 Bar Height Swivel Arm Chair w/ MGP Arms 28"Wx49"Hx26.5"D Item Weight: 29lbs

W/ RUSTIC ARMS



90B0 Arm Chair w/ Rustic Arms 29"Wx38.5"Hx28.5"D Item Weight: 23lbs



90F0 Stacking Café Chair w/ Rustic Arms 28.5"Wx34"Hx26"D Item Weight: 16.5 lbs



90J0 Supreme Arm Chair w/ Rustic Arms 29"Wx44.25"Hx28.5"D Item Weight: 25lbs



90M0 Supreme Rocker w/ Rustic Arms 29"Wx44"Hx31"D Item Weight: 28lbs



90Q0 Balcony Height Swivel Arm Chair w/ Rustic Arms 28"Wx45"Hx26.5"D Item Weight: 26lbs



90T0 Bar Height Swivel Arm Chair w/ Rustic Arms 28"Wx49"Hx26.5"D Item Weight: 28lbs

ARMLESS



9L10 Stacking Armless Side Chair 21.5"Wx33.75"Hx23.5"D Item Weight: 16lbs



9400 Stacking Armless Lay Flat Chaise w/ Wheels 28"Wx41.5"Hx66"D Reclined Length = 78" Item Weight: 34lbs



9L20 Stacking Armless Long Frame Lay Flat Chaise w/ Wheels 28.5"Wx43.75"Hx72"D Reclined Length = 78" Item Weight: 45lbs

Additional Features & Benefits Leeward MGP Sling

- Café Chair, Armless Side Chair, Armless Chaise and Armless Long Frame Lay Flat Chaise are all stackable items for easy storage!
- Stacking Armless Long Frame Lay Flay Chaise features an 18" seating height for easy in and out.
- Available with MGP or Rustic Polymer Arms.
- Coordinating cushion collection featured on pp.34-35.
- Add-on items: PCMS Universal Chaise Pad and HDPL Attachable Pillow available, see p.51 for details.





Marine Grade Polymer (MGP) / Aluminum Frame • Stainless Hardware

• Available in Sling & Mesh Padded Sling (see p. 22) • Available in Acrylic Padded Sling (see pp. 20-21)





9L10 Stacking Armless Side Chair 21.5"Wx33.75"Hx23.5"D Item Weight: 16 lbs



9500 Stacking Café Chair 28.5"Wx34"Hx26"D Item Weight: 17 lbs



9N80 Stacking Hydro-Lounge™ Chaise 25.5″Wx39.75″Hx53″D Item Weight: 35lbs



9N30 Stacking Armless Contour Chaise w/ Wheels 25.5"Wx40"Hx73.75"D Reclined Length =79" Item Weight: 34lbs



9NN0 Stacking Armless Lay Flat Chaise w/ Wheels 25.5"Wx43.5"Hx69"D Reclined Length = 78" Item Weight: 38lbs

Additional Features & Benefits DUNE MGP Sling

- All Dune items are stackable for easy storage!
- 9NNO Chaise features a 16.5" seat height while the 9N30 Chaise features a 14.5" seat height. Both designs feature a unique integrated ratchet which minimizes pinch points.
- 9N80 Stacking Hydro-LoungeTM Chaise has a 16" seat height, perfect for usage on a pool ledge. The MGP frame is designed for both water and land use. The contour of this chaise is perfect for lounging in the pool.
- Add-on items: PCMS Universal Chaise Pad and HDPL Attachable Pillow available, see p.51 for details.



Wexler Sling

Marine Grade Polymer (MGP) Frame • Choice of MGP or Rustic Polymer Arms • Stainless Hardware

• Available in Sling & Mesh Padded Sling (see p. 22) • Available in Acrylic Padded Sling (see pp. 20-21)





6W70 Chat Height Arm Chair w/ MGP Arms 29.25"Wx33"Hx28"D Item Weight: 26 lbs



6W30 Chat Supreme Rocker w/ MGP Arms 29.75"Wx40.5"Hx32.75"D Item Weight: 30 lbs



6W40 Chat Height Two-Seat Loveseat w/ MGP Arms 50.75"Wx33"Hx28"D Item Weight: 35 lbs



6W50 Chat Height Three-Seat Sofa w/ MGP Arms 72.25"Wx33"Hx30"D Item Weight: 45 lbs

Additional Features & Benefits Wexler Sling

- Full MGP Frame construction with stainless steel hardware allows this collection to withstand any elements.
- Available with Rustic Polymer Arms.
- Chat Height design makes for casual dining and ultra comfort.
- Collection features its own mid-century modern style end and coffee tables.
- 6W30/X030 Chat Supreme Rocker features a higher back designed at the perfect height for resting your head.

W/ RUSTIC ARMS



Chat Height Arm Chair w/ Rustic Polymer Arms 29.25"Wx33"Hx28"D Item Weight: 26 lbs



Chat Supreme Rocker w/ Rustic Polymer Arms 29.75"Wx40.5"Hx32.75"D Item Weight: 30 lbs



X040 Chat Height Two-Seat Loveseat w/ Rustic Polymer Arms 50.75"Wx33"Hx28"D Item Weight: 35 lbs



X050 Chat Height Three-Seat Sofa w/ Rustic Polymer Arms 72.25"Wx33"Hx30"D Item Weight: 45 lbs

MATCHING ACCESSORY TABLES





3YR 5W80 End Table 23"Wx19.75"Hx23"D Item Weight: 12 lbs

Table Top Available in MGP & Rustic Polymer






5W90 Coffee Table 42"Wx19.75"Hx24"D Item Weight: 21 lbs

Table Top Available in MGP & Rustic Polymer

St. Catherine Sling

Marine Grade Polymer (MGP) Frame • Choice of MGP or Rustic Polymer Arms • Stainless Hardware

• Available in Sling & Mesh Padded Sling (see p. 22) • Available in Acrylic Padded Sling (see pp. 20-21)





HH70 Arm Chair w/ MGP Arms 26"Wx38"Hx29.75"D Item Weight: 16lbs



HH30 Supreme Arm Chair w/MGP Arms 26"Wx43.5"Hx29"D Item Weight: 16lbs



HH20 Four-Position Lay Flat Chaise w/ MGP Arms 29"Wx43"Hx63.5"D Reclined Length = 78.5" Item Weight: 23lbs

Additional Features & Benefits St. Catherine MGP Sling

- Arm Chair, Supreme Arm Chair and Four-Position Lay Flat Chaise are all designed with perfectly curved arms for maximum comfort.
- Four Position Lay Flat Chaise is constructed at a 16" seating height for easy in and out and is 78.5" when laid flat.
- Available with Rustic Polymer Arms.
- Coordinating cushion collection featured on
- Add-on items: PCMS Universal Chaise Pad and HDPL Attachable Pillow available, see p.51 for details.





USTIC ARMS



H070 Arm Chair w/ Rustic Polymer Arms 26"Wx38"Hx29.75"D Item Weight: 16lbs



Supreme Arm Chair w/Rustic Polymer Arms 26"Wx43.5"Hx29"D Item Weight: 16lbs



H020 Four-Position Lay Flat Chaise w/ Rustic Polymer Arms 29"Wx43"Hx63.5"D Reclined Length = 78.5" Item Weight: 23lbs

3_{YR}

3_{YR}





Stacking Bar Height Café Chair w/ Polymer Arms 26.5"Wx47.5"Hx26.5"D Item Weight: 17lbs



Z0S0Contour Armless Chaise w/ Polymer Overlay 30"Wx42.75"Hx86"D
Reclined Length = 86"
Item Weight: 43lbs



Z0T0

Z0C0 Add-on Chaise Connector Kit (set of 2) *Sample shown above



Add-on 26.5" x 10.25" Chaise Table Connector Kit Note: Z0T0 Chaise Table Connector includes a ster

Note: Z0T0 Chaise Table Connector includes a stem to secure an umbrella. #13 Base (see p.51) could be added for additional stability.

Additional Features & Benefits Bazza Sling

- · Bistro Stacking Chair, Stacking Armless Café Chair (dining, balcony & bar height) are the perfect size to maximize the number of chairs around a table.
- Contour Armless Chaise has a 16" seating height for easy in and out. The chaise remains comfortably contoured in the reclined positions. Add-on Chaise
 Connector Kits easily connect multiple chaises to create a double, triple or quadruple chaise arrangement.
- Polymer Arms are available in 8 Standard MGP, 4 Accent MGP and 5 Rustic Polymer Colors.
- Coordinating Bench Collection on p.29.

Belle Isle Sling

Powder Coat Aluminum Frame • Choice of Marine Grade Polymer (MGP) or Rustic Polymer Arm Accents • Available in Sling & Mesh Padded Sling (see p. 22) • Available in Acrylic Padded Sling (see pp. 20-21)





L070Arm Chair
27.5"Wx39"Hx28.5"D
Item Weight: 12.5 lbs



L010 Supreme Arm Chair 27.5"Wx44"Hx28.5"D Item Weight: 14 lbs



Arm Chair w/ Multi-Position Back 28.5"Wx44"Hx30"D
Reclined Length: 46.5"
Item Weight: 17 lbs



L0A0 Balcony Height Swivel Arm Chair 27"Wx43.5"Hx30"D Item Weight: 23 lbs



L0B0
Bar Height Swivel Arm Chair
27"Wx47"Hx31"D
Item Weight: 25 lbs



L090 Three Seat Sofa 71"Wx38.75"Hx29"D Item Weight: 35 lbs



5_{YR}

L000 Ottoman 26"Wx16"Hx19"D Item Weight: 6 lbs



L020 Four Position Lay Flat Chaise 31"Wx39"Hx65.5"D Reclined Length = 78.5" Item Weight: 21 lbs

Additional Features & Benefits Belle Isle Sling

- All items except for the Ottoman feature a curved Polymer arm which adds not only style but is comfortable to the touch in any climate. The Powdercoated Aluminum Frame and the Polymer arms can be color matched or two-toned to suit your needs.
- Arm Chair with Multi-Position Back is perfect for both dining and relaxing! Use with the ottoman to make a two piece chaise for tighter spaces.
- Four Position Lay Flat Chaise features a seating height of 14" for easy in and out. The chaise has four easy-to-adjust positions and is 78.5" when laid flat.
- Polymer Arms are available in 8 Standard MGP, 4 Accent MGP and 5 Rustic Polymer Colors.
- Coordinating cushion collection on p.40.
- Add-on items: PCMS Universal Chaise Pad and HDPL Attachable Pillow available, see p.51 for details.



5_{YR}



Kendall Sling

Powder Coat Aluminum Frame • Available in Sling & Mesh Padded Sling (see p. 22) • Available in Acrylic Padded Sling (see pp. 20-21)





9K10 Stacking Café Chair 25.5"Wx35.5"Hx25"D

Item Weight: 9 lbs



9K50 Stacking Armless Café Chair 21.5"Wx35.5"Hx25.75"D Item Weight: 11 lbs



9K40 Stacking Chat Chair 25"Wx38"Hx31.25"D Item Weight: 12 lbs



9K60 Stacking Balcony Height Armless Café Chair 21.5"Wx43.5"Hx25.5"D Item Weight: 13 lbs



Stacking Balcony Height Café Chair 25.5"Wx43.5"Hx26.5"D Item Weight: 14 lbs



Stacking Bar Height Armless Café Chair 21.5"Wx47.5"Hx25.5"D Item Weight: 14 lbs



9K90 Stacking Bar Height Café Chair 25.5"Wx47.5"Hx26.5"D Item Weight: 17 lbs



Stacking Armless Lay Flat Chaise 25.75"Wx41"Hx66.75"D Reclined Length = 78.25"

Item Weight: 21 lbs



9K30 Lay-flat Stacking High Bed Armless 18" Chaise 28"Wx43.75"Hx82"D Reclined Length = 82" Item Weight: 25 lbs

Additional Features & Benefits Kendall Sling

- All Kendall items are stackable for easy/convenient storage!
- This contemporary design features an extra-durable aluminum frame with replaceable plastic glides to protect patio surface.
- Stacking Chat Chair provides chaise comfort while saving valuable space.
- Stacking Armless Dining, Balcony & Bar Café Chairs are the perfect size to maximize the number of chairs around a table.
- Stacking Armless Lay Flat Chaise features a 15" seating height for easy in and out. This chaise features a unique integrated reclining mechanism for a sleek contemporary appeal and to minimize pinch points.
- Add-on items: PCMS Universal Chaise Pad and HDPL Attachable Pillow available, see p.51 for details.

Tribeca Sling

Powder Coat Aluminum Frame • Available in Standard Sling only





5YR

1T70 Stacking Café Chair 24"Wx34"Hx24.5"D Item Weight: 11 lbs



5YR 9K30 Lay-flat Stacking High Bed Armless 18" Chaise 28"Wx43.75"Hx82"D Reclined Length = 82" Item Weight: 25 lbs

Additional Features & Benefits Tribeca Sling

- Stacking Café Chairs are densely stackable for easy/convenient storage! The unique wrapped sling on the Stacking Café Chair provides a more upholstered look than traditional sling.
- Sharp contemporary lines are perfect for today's aesthetic.
- The small scale of this item is at home in any commercial setting.

Aruba Sling

Powder Coat Aluminum Frame • Available in Sling & Mesh Padded Sling (see p. 22) • Available in Acrylic Padded Sling (see pp. 20-21)





5A10 Dining Height Armless Café Chair 17.5"Wx35.5"Hx25"D Item Weight: 7 lbs



7A10Stacking Café Chair
23.5"Wx33.25"Hx26"D
Item Weight: 7 lbs



7A70Stacking Arm Chair
25"Wx34.75"Hx28.5"D
Item Weight: 8 lbs



7A00Supreme Stacking
Arm Chair
25"Wx43.5"Hx29.25"D
Item Weight: 10 lbs

5_{YR}



5A30 Balcony Height Armless Café Chair 17.5"Wx43.5"Hx25.75"D Item Weight: 8 lbs



7A80 5yR Balcony Height Swivel Café Chair 23.5"Wx41.5"Hx26"D Item Weight: 15 lbs



5A40 Bar Height Armless Café Chair 17.5"Wx47"Hx26.5"D Item Weight: 9 lbs



7A90 Bar Height Swivel Café Chair 23.5"Wx45.25"Hx26"D Item Weight: 16 lbs



5A20Four-Position Lay Flat Stacking Armless Chaise 28"Wx42.5"Hx66"D
Reclined Length = 78.25"
Item Weight: 18 lbs



5790Four-Position High Bed Lay Flat Stacking Arm Chaise 27.75"Wx48"Hx65"D
Reclined Length = 77.5"
Item Weight: 18.5 lbs

Additional Features & Benefits Aruba Sling

- Many items stack for convenient storage.
- This collection celebrates 22 years of longevity, quality & value.
- The broad depth of this collection allows for a variety of seating applications that will coordinate beautifully.
- Four Position High Bed Lay Flat Arm Chaise features a seating height of 18" for easy in and out.
- Add-on items: PCMS Universal Chaise Pad and HDPL Attachable Pillow available, see p.51 for details.







Powder Coat Aluminum Frame • Available in Sling & Mesh Padded Sling (see p. 22) • Available in Acrylic Padded Sling (see pp. 20-21)





8L60 Stacking Bistro Chair 21"Wx34.5"Hx25.75"D Item Weight: 7 lbs



7670 Stacking Arm Chair 24"Wx34"Hx28.5"D Item Weight: 7 lbs



Stacking Poolside Chair 24"Wx30"Hx32.5"D Item Weight: 7 lbs



Four-Position Stacking Chaise 26.75"Wx46.75"Hx63"D Reclined Length = 75.5" Item Weight: 13 lbs



Stour-Position Lay Flat Stacking Armless Chaise 26.5"Wx42.5"Hx66"D Reclined Length = 77.5" Item Weight: 15.5 lbs



Featured

7L30 Four-Position Lay Flat Stacking Armless Chaise 27"Wx43"Hx69"D Reclined Length = 78" Item Weight: 16 lbs

Additional Features & Benefits

Gardenella Sling

- Telescope first introduced the Gardenella Sling Collection in 1977. Over the last 48 years, we have learned that this simple yet wholesome
 collection is unstoppable. Reliance Sling has joined forces with our popular Gardenella Sling Collection. All former Reliance Sling items are
 now available in Gardenella Sling
- Every item in this collection is stackable for easy and convenient storage.
- . 7L30 Four-Position Lay-Flat Stacking Armless Chaise features a 16" seating height for easy in and out. 78" when laid flat.
- Over 1 million units built means this collection has stood the test of time.
- Add-on items: PCMS Universal Chaise Pad and HDPL Attachable Pillow available, see p.51 for details.





Helios Contract Sling

Powder Coat Aluminum Frame • Choice of Standard & Accent Marine Grade Polymer (MGP) or Rustic Polymer Arm Accents
• Available in Sling & Mesh Padded Sling (see p. 22) • Available in Acrylic Padded Sling (see pp. 20-21)







Reclined Length: 78"
Item Weight: 21lbs



Additional Features & BenefitsHelios Sling

- Our contemporary Sling Chaise is available with your choice of 8 Standard MGP, 4 Accent MGP or 5 Rustic Polymer Arm Colors.
- Four Position Stacking Lay Flat Chaise stacks conveniently to maximize storage space.
- PCMS Universal Chaise Pad shown left and HDPL Attachable Pillow shown above are available as Add-on items. See p. 51 for details.

Adirondack MGP Sling

Marine Grade Polymer (MGP) / Aluminum Frame • Stainless Hardware • Available in Sling & Mesh Padded Sling (see p. 22) • Available in Acrylic Padded Sling (see pp. 20-21)





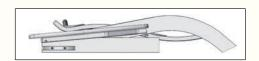
9A70 Chat Height Arm Chair 30.75"Wx38.5"Hx29.5"D Item Weight: 24lbs



9A00 Ottoman 23"Wx14"Hx18"D Item Weight: 9 lbs

Additional Features & Benefits Adirondack MGP Sling

- Wide polymer arms are comfortable to the touch on hot and cold days.
- This collection features hidden stainless steel hardware.
- Both chair and ottoman ship in flat UPS-able packaging, see image below.





MESH PADDED SLING

Sample images below: Gardenella 7670 Stacking Arm Chair



Sample images below: Gardenella 7720 Four-Position Stacking Chaise



Padded Sling is now available in Sling/Mesh fabric, See available sling fabrics on p.22. Front and back of sling are the same pattern.

Sew across lines not only keep padding in all the right places, but add interest to the design

DECODING ITEM NUMBERS: MESH SLING VS. MESH PADDED SLING



ACRYLIC PADDED SLING

Sample images below: Gardenella 7670 Stacking Arm Chair



Sample images below: Gardenella 7720 Four-Position Stacking Chaise



Acrylic Padded Sling is constructed with a cushion fabric of your choosing, paired with a preselected coordinating sling fabric on the back.

See pp. 20-21 for Acrylic Padded Sling Fabric Selection.

DECODING ITEM NUMBERS: MESH SLING VS. ACRYLIC PADDED SLING

ACRYLIC PADDED SLING MESH SLING 767Y-558-04 767W-66A-04 **Pack Size** Chair Chair Acrylic Sling/Mesh **Frame** Frame Pat# Pat# Style & Style & **Finish** Finish

Pack Size

ACRYLIC PADDED SLING FABRIC SELECTION

Our Acrylic Padded Sling is constructed with a cushion fabric of your choosing, paired with a preselected coordinating sling fabric on the back. Bold text notates the Cush-

ion Pattern, Asterisk (*) notates preselected coordinating sling fabric. To order: use bold cushion pattern number. Note: 6A White and 174 Nurture White are not available on Acrylic Padded Sling









2A Canvas Seasalt 4A Canvas Macaw 5A Black *38D Lime* *874 Aug. Oyster* Grade: A Grade: A

5D Black Grade: A



8A Canvas Raffia 13A Navy *13D Navy













874 Aug. Oyster Grade: A

Grade: A 40A Cast Silver

874 Aug. Oyster Grade: A 41A Tangerine

41D Tangerine

Grade: A 42A Sky

24A Cast Breeze *14D Augustine Mineral* Grade: A 43A Yellow

Grade: A 44A Canvas Flax

Grade: A 54A Stucco



















66A Azure *42D Sky Grade: A















90A Slate *872 Aug. Pewter* Grade: A







6D White Grade: A



















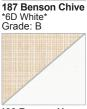












14D Augustine Mineral Grade: D





193 Garcia Guava
194 Wayward
196 Remia Index
1974 Aug. 874 Aug. 874 Aug. Oyster
196 Charleston 874 Aug. 874 Aug. Oyster
1974 Grade: C Grade: A



Putty *874 Aug. Oyster* Grade: C



199 Benson Honey 212 Dream Dune *874 Aug. Oyster* Grade: B










290 Kismet Wren 293 Mainstreet

294 Benson Lagoon 298 Silver Lake *6D White* Grade: B







*6D White

Grade: B





Grade: D



Oyster* Grade: A








Grade: A





Grade: B



SLING FABRIC SELECTION See our full line catalog for our complete fabric selection

Fabric for Sling Products Only... The fabrics below represent our most popular fabrics for Sling and Mesh Padded Sling (some exclusions) applications but we have 82 sling fabrics available in our full line catalog. For Acrylic Padded Sling fabric selection, see pp. 20-21.



A Grade A

A Grade

A Grade


[▲] Symbol denotes fabric not available on HDPL Attachable Pillow or Mesh Padded Sling

RECENT INSTALLATIONS SLING & STRAP







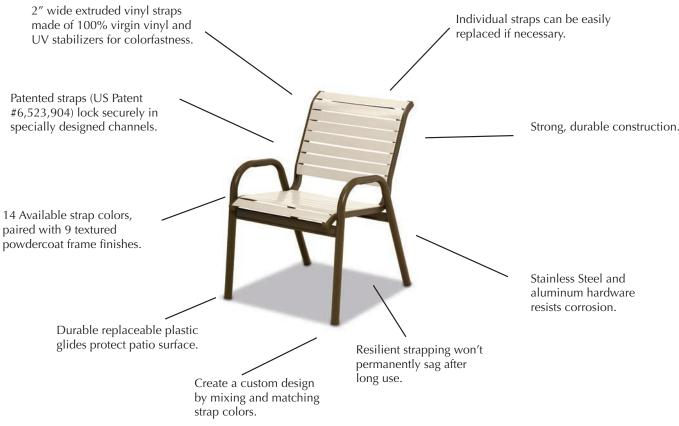






FEATURES & BENEFITS STRAP

STRAP COLLECTIONS ON PP. 24-25



Custom Strap Selection

The 2" Custom Strap colors listed below are available on our Reliance Contract Strap Collection. Note: There are no minimums on our custom strap program (other than our standard packs) but care must be taken when ordering to specify the desired straps and their arrangement on the chairs and chaises. Due to the custom nature of this product, there is a 50% deposit required on custom strap orders and a 30% Restocking Fee on any returned custom strap order.





Reliance Contract Strap

Powder Coat Aluminum Frame • 2" Vinyl Welded Strap





8R60 Stacking Bistro Chair 21"Wx34.5"Hx25.75"D Item Weight: 9 lbs



7R30 Four-Position Lay Flat Stacking Armless Chaise 27"Wx43"Hx69"D Reclined Length = 78" Item Weight: 21.25 lbs

Additional Features & Benefits Reliance Strap

All Reliance Strap items are stackable for easy/convenient storage!

5YR

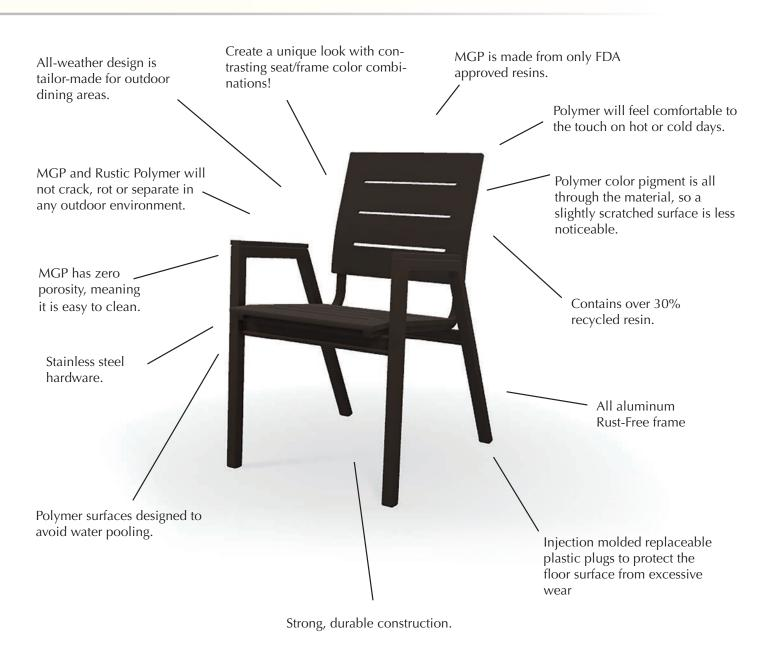
- 7R30 Four-Position Lay-Flat Stacking Armless Chaise features a 16" seating height for easy in and out. 78" when laid flat.
- Create a custom look by mixing and matching your strap colors!
- For a Coordinating Sling Collection, Please see the Gardenella Sling Collection featured on p.15.
- Add-on items: PCMS Universal Chaise Pad and HDPL Attachable Pillow available, see p.51 for details.





FEATURES & BENEFITS POLYMER/ALUMINUM PRODUCTS

POLYMER/ALUMINUM COLLECTIONS ON PP. 26-31



STANDARD MGP FRAME FINISH SELECTION

Warm Grey

Desert



POLYMER/ALUMINUM PRODUCTS BY STYLE

CHAT CHAIR



Newport (p.31) 1N30

DINING ARM CHAIRS



8Z60

BALCONY HEIGHT ARMLESS CHAIRS



Avant (p.28) Avant (p.28) 8930 89C0

PICNIC TABLE



Plymouth Bay (p.30) 1P80

ARMLESS DINING CHAIRS



Avant (p.28) 8900

Avant (p.28) 89L0

BAR HEIGHT ARMLESS CHAIRS



Avant (p.28) 8940

Avant (p.28) 89B0

BENCHES



Bazza (p.29)



Bazza (p.29)



Bazza (p.29) 8Z80

ACCENT MGP COLOR SELECTION











PN0 Navy

The Accent MGP Colors are only available in the following collections: Bazza Cushion, Bench and Sling, Avant, Newport, Belle Isle Cushion and Sling, Porch Swing, Plymouth Bay, Helios Sling, select MGP tables, select Fire tables and Patio Accessories.

RUSTIC POLYMER COLOR SELECTION

PC0 Cranberry PH0 Hunter







RG0 Cape Grey RX0 Boardwalk RU0 Chestnut





RT0 Teak



RLO Laguna

The Rustic Polymer Colors are only available in the following collections: Leeward Cushion & Sling, St. Catherine Cushion & Sling, Larssen Cushion, Welles Cushion, Belle Isle Cushion & Sling, Porch Swing, Bazza Cushion, Bench and Sling, Plymouth Bay, Avant, Newport, Helios Sling, Rustic Polymer Top tables, select Fire tables and Patio Accessories.





Stacking Bistro Chair 15.5"Wx32.75"Hx20.25"D Item Weight: 8 lbs



19"Wx34"Hx24"D Item Weight: 16 lbs



Balcony Height Stacking 15.75"Wx40.5"Hx20.25"D Item Weight: 12 lbs



Balcony Height Swivel Chair (360°) 16.5"Wx40"Hx19.5"D Item Weight: 16 lbs



Bar Height Stacking Chair 16.75"Wx44.5"Hx20.25"D Item Weight: 14 lbs



Bar Height Swivel Chair (360°) 18"Wx44"Hx19.5"D Item Weight: 17 lbs


Additional Features & Benefits Avant

- 8900, 89L0, 8930, 8940 chairs are stackable for easy and convenient storage! (See image to right)
- Available in 9 powdercoat frame finishes, 12 MGP colors and 5 Rustic Polymer Colors
- Efficiently sized frame with small footprint is perfect for restaurant applications where space is a premium.
- All Avant items will have a vertical slat seat/back pattern on all items.
- Frame is fully welded for extra durability.
- Features plastic bumpers on footrest
- Create a unique look with contrasting seat/back and frame colors.



Bazza Bench

Powder Coat Aluminum Frame • Choice of Marine Grade Polymer (MGP) or Rustic Polymer Surface • Stainless Hardware



Additional Features & Benefits Bazza

- Select Bazza items stack for easy and convenient storage! (See image right)
- All Bazza items are available in 9 powdercoated frame finishes, 12 MGP Seat/Back Colors and 5 Rustic Polymer Seat/Back Colors.

Item Weight: 44 lbs

- Seat and back feature through holes for maximum comfort and aesthetic flare.
- The Polymer surface will remain comfortable to the touch on hot or cold days.
- Coordinating sling collection featured on p. 10.

21"Wx34"Hx24.5"D

Item Weight: 19 lbs





MGP Seat/Back patterns will have a horizontal slot pattern as shown above.

54"Wx18"Hx17.5"D

Item Weight: 25 lbs

Item Weight: 37 lbs

Plymouth Bay

Powder Coat Aluminum Frame • Choice of Marine Grade Polymer (MGP) or Rustic Polymer Surface • Stainless Hardware





Picnic Table 64"Wx29"Hx66.25"D Item Weight: 120 lbs Seat Height: 18"

Additional Features & BenefitsPlymouth Bay

- Available in 9 powdercoated frame finishes, 12 MGP Colors and 5 Rustic Polymer Colors.
- Table features an umbrella hole.
- Seat is designed with through holes for maximum comfort and aesthetic flare.
- The Polymer surfaces will remain comfortable to the touch on hot or cold days.

Newport

Powder Coat Aluminum Frame • Choice of MGP and Rustic Polymer Surface • Stainless Hardware





5YR

1N30 Adirondack Chair 30"Wx37.5"Hx32"D Item Weight: 31 lbs

Additional Features & Benefits Newport

- Frame features durable aluminum construction with stainless steel hardware.
- Available in 9 powdercoated frame finishes, 12 MGP Seat/Back Colors and 5 Rustic Polymer Seat/Back Colors.
- Color and wood grain go completely through the material so small scratches are less noticeable.
- Polymer surface will remain comfortable to the touch on hot or cold days.

FEATURES & BENEFITS Cushion



STANDARD MGP FRAME FINISH SELECTION



is less noticeable.



P50 Snow

MGP color pigment is all through the material, so a slightly scratched surface



PY0 Warm



P60 Desert



Vinyl Strap Suspension for seat pro-

vides long term comfort.





PF0 Storm



P30 Classic

Graphite

Choose your own eye catching color combinations.

Stainless steel hardware.



P70 Black

Grey **ACCENT MGP COLOR OPTIONS** (Available on select items)











PN0 Navy

wood

CUSHION PRODUCTS BY STYLE

ARM / ARMLESS CHAIR



Leeward (p.34) 86A0 MGP J0A0 Rustic



Leeward (p.35) 8610 MGP J010 Rustic



St. Catherine (p.36) KK70 MGP K070 Rustic

OTTOMAN



Larssen (p.37) 11 70 No Accent Q070 w/ Accent



Bazza (p.38)



Welles (p.39) D070 No Welting



Welles (p.39) D0F0 No Welting



Welles (p.39) D080 no Welting



Belle Isle (p.40) B070

Belle Isle (p.40) B010



Belle Isle (p.40) B020



Leeward (pp.34-35) St.Catherine (p.36)



Larssen (p.37) AA00



Bazza (p.38) Z000



Welles (p.39) D0T0 No Welting



Belle Isle (p.40) B000



Leeward (p.34) 86N0

TWO SEAT LOVESEAT



Leeward (p.34) 86K0 MGP J0K0 Rustic



Leeward (p.35) 8640 MGP J040 Rustic



St. Catherine (p.36) KK40 MGP K040 Rustic



Larssen (p.37) 1L40 No Accent Q040 w/ Accent



Bazza (p.38) Z0D0



Welles (p.39) D040 No Welting

TEXTURED POWDERCOATED ALUMINUM



RG0 Cape Grey RX0 Boardwalk RU0 Chestnut

Strong, extra durable construction.



RLO Laguna

Stainless steel hardware.

THREE SEAT SOFA

RUSTIC



RT0 Teak



Belle Isle (p.40) B090



Leeward MGP Supreme Cushion

Marine Grade Polymer (MGP) Frame • Stainless Hardware • Available in Sunbrella® Rain & Sunbrella® Stock Book Program



W/ MGP ARMS



86A0 Supreme Hidden Motion Arm Chair w/ MGP Arms 33"Wx43"Hx37"D Item Weight: 62 lbs



86K0 Supreme Hidden Motion Loveseat w/ MGP Arms 56.5"Wx43"Hx37"D Item Weight: 88 lbs



86Q0 Supreme Three-Seat Sofa w/ MGP Arms 77.5"Wx42"Hx38"D Item Weight: 104 lbs



Ottoman 23"Wx19"Hx23"D Item Weight: 21 lbs



3_{YR} NCT0 Ottoman Clip (Set of 2 available separately for use w/ 85S0 Ottoman)

RUSTIC ARMS



Supreme Hidden Motion Arm Chair w/ Rustic Arms 33"Wx43"Hx37"D Item Weight: 60 lbs



J0K0 Supreme Hidden Motion Loveseat w/ Rustic Arms 56.5"Wx43"Hx37"D Item Weight: 86 lbs



Supreme Three-Seat Sofa w/ Rustic Arms 77.5"Wx42"Hx38"D Item Weight: 102 lbs



8580 Ottoman 23"Wx19"Hx23"D Item Weight: 21 lbs



for use w/ 85S0 Ottoman)

ARMLESS CHAISE & ACCESSORIES

3_{YR}



Three-Position Lay Flat Armless Chaise 23"Wx43.5"Hx77.5"D Reclined Length: 77.5" Item Weight: 56 lbs



Z0C0 Add-on Chaise Connector Kit (Set of 2)



Arm Kit for 86N0 Armless Chaise (Includes Left & Right Arm) Arm Height: 24"



Available w/ MGP & Rustic Arms

Leeward MGP Cushion

Marine Grade Polymer (MGP) Frame • Stainless Hardware • Available in Sunbrella® Rain & Sunbrella® Stock Book Program





8610 Hidden Motion Arm Chair w/ MGP Arms 33"Wx38"Hx35"D Item Weight: 60 lbs



8640 Hidden Motion Loveseat w/ MGP Arms 56.5"Wx38"Hx35"D Item Weight: 84 lbs



8650 Three-Seat Sofa w/ MGP Arms 77.5"Wx37"Hx36"D Item Weight: 98 lbs

W/ RUSTIC AR



J010 Hidden Motion Arm Chair w/ Rustic Arms 33"Wx38"Hx35"D Item Weight: 58 lbs



J040 Hidden Motion Loveseat w/ Rustic Arms 56.5"Wx38"Hx35"D Item Weight: 82 lbs



J030 Three-Seat Sofa w/ Rustic Arms 77.5"Wx37"Hx36"D Item Weight: 96 lbs



8540 Left Arm Two-Seat Hidden Motion Sectional w/ MGP Arm 52"Wx38.5"Hx34.5"D Item Weight: 74 lbs



8550 Right Arm Two-Seat Hidden Motion Sectional w/ MGP Arm 52"Wx38.5"Hx34.5"D Item Weight: 74 lbs



J020 Left Arm Two-Seat Hidden Motion Sectional w/ Rustic Arm 52"Wx38.5"Hx34.5"D Item Weight: 73 lbs



Right Arm Two-Seat Hidden Motion Sectional w/ Rustic Arm 52"Wx38.5"Hx34.5"D Item Weight: 73 lbs



8560 Corner Fixed Sectional 34.5"Wx38.5"Hx34.5"D Item Weight: 48 lbs



85D0 Armless Single-Seat Hidden Motion Sectional 23.5"Wx38.5"Hx34.5"D Item Weight: 36 lbs



Armless Single-Seat Fixed Sectional 23.5"Wx38.5"Hx34.5"D Item Weight: 35 lbs



8580 Ottoman (Sectional) 23"Wx19"Hx23"D Item Weight: 21 lbs



NCT0 Ottoman Clip (Set of 2 available separately for use w/ 85S0 Ottoman)



Furniture Clip (Set of 2 included with each sectional seating piece)



50F0

Polymer Top Attachable Accessory Table 28.5"Wx14"Hx28.5"D Item Weight: 26 lbs

(Compatible with Leeward &



50N0 Polymer Top Attachable Corner Table 28.5"Wx21.5"Hx28.5"D Item Weight: 29 lbs

Larssen Cushion Sectionals)

(Compatible with Leeward &



Attachable Table Connector Kit

(Set of 2 included with 50N0 & 50F0 tables)

Additional Features & Benefits

Leeward MGP Cushion

- Collection now available in Supreme Height.
- Coordinates with our Leeward Sling Collection featured on p.6.
- Extra wide arm provides extra comfort and is comfortable to the touch on hot and cold days.
- Available with MGP or Rustic Polymer Arms.
- Vinyl strap suspension on seat and back provides long term comfort.
- Fabric panel over frame on back provides an upholstered look.
- 86N0 Cushion Chaises can be connected using Z0C0 Chaise Connector Kit.

Tops Now Available in MGP & Rustic

St. Catherine Cushion

Marine Grade Polymer (MGP) Frame • Choice of Marine Grade Polymer (MGP) or Rustic Polymer Arms • Stainless Hardware • Available in Sunbrella® Rain & Sunbrella® Stock Book Program



W/ MGP ARMS



KK70
Arm Chair
w/ MGP Accents
30"Wx36.25"Hx35.25"D
Item Weight: 33.25 lbs



KK40
Two-Seat Loveseat w/
MGP Accents
52"Wx36.25"Hx35.25"D
Item Weight: 54.25 lbs



KK50 Three-Seat Sofa w/ MGP Accents 74"Wx36.25"Hx35.25"D Item Weight: 67.25 lbs



85S0 Ottoman 23"Wx19"Hx23"D Item Weight: 21 lbs

Additional Features & Benefits St. Catherine MGP Cushion

- Stationary ruggedly constructed items perfect for contract settings.
- Available with Rustic Polymer Arms.
- Vinyl strap suspension on seat and back provides long term comfort.
- Fabric panel over frame on back provides an upholstered look.
- Coordinating Sling Collection featured on p.9.

W/ RUSTIC ARMS



K070
Arm Chair
w/ Rustic Accents
30"Wx36.25"Hx35.25"D
Item Weight: 31.75 lbs



K040 Two-Seat Loveseat w/ Rustic Accents 52"Wx36.25"Hx35.25"D Item Weight: 52.75 lbs



K050 Three-Seat Sofa w/ Rustic Accents 74"Wx36.25"Hx35.25"D Item Weight: 65.75 lbs



Ottoman 23"Wx19"Hx23"D Item Weight: 21 lbs

Larssen Cushion

Powdercoated Aluminum Frame • Available with or without MGP or Rustic Polymer Arm Accent Available in Sunbrella® Rain & Sunbrella® Stock Book Program



Additional Features & Benefits

Larssen Cushion

- Clean contemporary style perfect for today's modern resorts.
- Wide arm provides extra com-
- Vinyl strap suspension on seat and back provides long term comfort.
- Arm Chair, Two-Seat Loveseat and Three Seat Sofa feature fabric panel over frame on back providing an upholstered look.





MGP Arm Accent Rustic Arm Accent

GP OR RUSTIC POLYMER ARM ACCENT



3_{YR} Q070 Arm Chair w/ Polymer Arm Accents 30.5"Wx35.5"Hx33"D Item Weight: 26 lbs



Q040 Two-Seat Loveseat w/ Polymer Arm Accents 53"Wx35.5"Hx33"D Item Weight: 43 lbs



O050 Three Seat Sofa w/ Polymer Arm Accents 76"Wx35.5"Hx33"D Item Weight: 66 lbs



1L70 Arm Chair 30"Wx35.5"Hx33"D Item Weight: 22 lbs



Two-Seat Loveseat 52.5"Wx35.5"Hx33"D Item Weight: 39 lbs



1L50 Three Seat Sofa 75.5"Wx35.5"Hx33"D Item Weight: 62 lbs

SECTIONAL ITEMS POLYMER



Q010 End/Arm Section w/ Polymer Accent 32.25"Wx35"Hx30"D Item Weight: 29 lbs



VL10 End/Arm Section 32"Wx35"Hx30"D Item Weight: 26.5 lbs

TABLES & ACCESSORIES



50F0 Polymer Top Attachable Accessory Table 28.5"Wx14"Hx28.5"D Item Weight: 26 lbs



50N0 Polymer Top Attachable Corner Table 28.5"Wx21.5"Hx28.5"D Item Weight: 29 lbs



TCT0 Attachable Table Connector Kit (Set of 2 included with 50N0 & 50F0 tables)

Compatible w/ Leeward & Larssen Cushion Sectionals. Tops Now Available in MGP & Rustic

ARMLESS SECTIONAL ITEMS & CLIPS



3_{YR} VL30 Armless Single Seat Section 28.5"Wx35"Hx30"D Item Weight: 22.5 lbs



VL60 Square Corner Section 30"Wx35"Hx30"D Item Weight: 28 lbs



VLC0 Curved Corner Section 30"Wx35"Hx30"D Item Weight: 29 lbs



AC00 Curved Backless Corner Section 28.5"Wx19"Hx28.5"D Item Weight: 14 lbs



Ottoman 28.5"Wx19"Hx28.5"D Item Weight: 16 lbs



ACT0 Sectional Furniture Clip (set of 2 included with each seating piece)



Powder Coat Aluminum Frame • Stainless Hardware • Choice of Marine Grade Polymer (MGP) or Rustic Polymer Arms • Available in Sunbrella® Rain & Sunbrella® Stock Book Program





Z0A0 Arm Chair w/ Polymer Accents 28.5"Wx36"Hx34.25"D Item Weight: 25 lbs



Z0D0 Two-Seat Loveseat w/ Polymer Accents 52.5"Wx36"Hx34.25"D Item Weight: 46 lbs



Z0F0 Three-Seat Sofa w/ Polymer Accents 76.5"Wx36"Hx34.25"D Item Weight: 66 lbs



Z000Ottoman
24.25"Wx19"Hx21"D
Item Weight: 11 lbs

Additional Features & Benefits Bazza Cushion

- Stationary ruggedly constructed items perfect for contract settings.
- Choose from 9 Powdercoat Frame Finishes and 12 MGP or 5 Rustic Polymer Arm Accents
- Firmer seating comfort maintains its shape longer
- Coordinating Sling Collection featured on p. 10.



Welles Cushion

Powder Coat Aluminum Frame • Choice of Marine Grade Polymer (MGP) or Rustic Polymer Arm and Leg Accent • Available in Sunbrella® Rain & Sunbrella® Stock Book Program





D0F0
Café Dining Chair
no Welting
24.5"Wx38.25"Hx29"D
Item Weight: 14 lbs



D080
Armless Café Dining
Chair no Welting
20.5"Wx38.25"Hx28"D
Item Weight: 12 lbs



D070
Arm Chair
no Welting
26"Wx38.25"Hx35.5"D
Item Weight: 20 lbs



Two Seat Loveseat no Welting 48"Wx38.25"Hx35.5"D Item Weight: 34 lbs



Three Seat Sofa no Welting 70"Wx38.25"Hx35.5"D Item Weight: 54 lbs



Ottoman no Welting 23.25"Wx18.5"Hx20.75"D Item Weight: 8 lbs



Round End Table 23"Wx19.5"Hx23"D Item Weight: 14.5 lbs



Oval Coffee Table 42"Wx19.5"Hx24"D Item Weight: 26 lbs

Table Legs are one-color powdercoated aluminum.
Tops Now Available in MGP & Rustic.

Additional Features & Benefits Welles Cushion

- Polymer arm provides extra comfort and is comfortable to the touch on hot and cool days.
- Vinyl strap suspension on seat and back provides long term comfort.
- Fabric panel over frame on back provides an upholstered look.
- Arms and lower leg available in 8 Standard MGP Colors and 5 Rustic Polymer Colors.
- Welles Collection Legs in Rustic Polymer are milled down like natural wood and will have pattern variations, similar to real wood as shown to right.



Belle Isle Cushion

Powder Coat Aluminum Frame • Choice of Marine Grade Polymer (MGP) or Rustic Polymer Arms • Available in Sunbrella® Rain & Sunbrella® Stock Book Program





B070 Arm Chair w/ Polymer Arms 27.5"Wx38"Hx33"D Item Weight: 20 lbs



Supreme Arm Chair w/ Polymer Arms 27.5"Wx43"Hx35.75"D Item Weight: 22 lbs



B020 Syr Supreme Adjustable Back Chair w/ Polymer Arms 28.25"Wx43"Hx34.5"D Reclined Length= 51.5" Item Weight: 25.5 lbs



Three-Seat Sofa w/ Polymer Arms 71.5"Wx38"Hx33"D Item Weight: 48 lbs



Ottoman 25"Wx18"Hx19"D Item Weight: 8 lbs

Additional Features & Benefits Belle Isle Cushion

- Coordinates with our Belle Isle Sling Collection featured on p.11.
- Wide polymer arm provides extra comfort and is comfortable to the touch on hot and cool days.
- Vinyl strap suspension on seat and back provides long term comfort.
- Fabric panel over frame on back provides an upholstered look.
- Supreme back heights add a level of sophistication to your design.
- Adjustable Back Chair can be used with the ottoman to make a two piece chaise for tighter spaces.



CUSHION FABRIC SELECTION See our full line catalog for our complete fabric selection

Fabric for Cushion Products Only... The fabrics below represent our most popular fabrics for Cushion applications but we have 140 cushion fabrics available in our full line catalog.



Sunbrella® RAIN WATERPROOF PERFORMANCE FABRICS

Sunbrella ® Rain Fabrics available on all Cushion and all Padded Sling Collections. (some exclusions apply)



- X Symbol denotes fabric not available on Throw Pillows.
- Available only on Cushion and Padded Sling Collections.



13R Rain Navy B Grade ● **≭**



8R Rain Canvas Raffia B Grade ● ¥



40R Rain Cast Silver B Grade ● **x**



B Grade ● **x**



81R Rain Greystone 86R Rain Indigo B Grade ● ×



89R Rain Cast B Grade ● ¥



90R Rain Slate B Grade ● ×

RECENT INSTALLATIONS CUSHION













Propane Patio Heater

Powder Coat Aluminum and Marine Grade Polymer Frame • 46,000 BTU Heater





7F50Propane Patio Heater 32"Wx32"Dx90"H
Weight: 55 lbs

AVAILABLE ADD-ON ITEMS

3_{YR}



7F10Add-on weights for
Propane Patio Heater
(set of 2)
Combined Weight of 2=10 lbs



7F00Lower Estate Pole (for using Umbrella with Patio Heater)



7FG0Balcony Height Table Top
Adapter for 7F50 Patio
Heater



7FH0Bar Height Table Top
Adapter for 7F50 Patio
Heater

Additional Features & Benefits Propane Patio Heater

- Electronic Ignition 46,000 BTU
- Holds a common 20lb propane tank (not included).
- Match your Propane Patio Heater with your existing table and chairs!
- 7F50 Propane Patio Heater can be used Free-standing or under any of our Dining, Balcony or Bar tables with 4-corner legs.
- Evenly distribute the heat to each guest around the table!
- 7F50 Propane Patio Heater can hold up to (3) sets of add-on weights for free-standing applications.



PROPANE PATIO HEATER 4 UNIQUE APPLICATIONS

FREE-STANDING

The 7F50 Propane Patio Heater is designed as a Free-Standing item. For windy regions, up to 3 sets of Add-on weights can be installed for extra stability. See p. 43 for details.

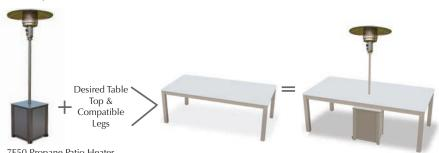


7F50 Propane Patio Heater

UNDER EXISTING TABLES

(Compatible on table designs with 4-corner legs)

The 7F50 Propane Patio Heater can be used under several of our Dining, Balcony and Bar Height Tables. The vertical pole was designed at the perfect diameter to be used in any table with a standard umbrella hole. The Patio Heater can be used under any Telescope table listed below.



3M00LEG

6M00LEG

6ML0LEG

7F50 Propane Patio Heater

DINING HEIGHT LEGS

- 3850LEG
- 2M00LEG
- 5M00LEG
- 5ML0LEG
- 5290 42" x 120" Ext. Table

BAR HEIGHT LEGS BALCONY HEIGHT LEGS 38100LG

- 38000LG
- 4M00LEG
- 7M00LEG
 - 7ML0LEG

SUNNY-DAY COMPATIBLE!

The 7F50 Propane Patio Heater can be converted to an umbrella base during the day by utilizing the 7F00 Lower Estate Pole and a Commercial Market Umbrella!



USE AS TABLE BASE

Featuring, Balcony and Bar Height Table Top Adapters for the 7F50 Patio Heater. The adapter allows your Patio Heater base to double as a table base on smaller scale Balcony & Bar Tables! The Diagram shows how to create the balcony and bar combinations shown below.





FIRE TABLE SELECTION

MGP SLAT TOP FIRE TABLES & ACCESSORIES

Accent MGP colors available only on top surface of Fire Tables (sides will be same color as powdercoat frame except White frames will have Snow MGP side panels). Standard and Accent MGP Top options shown below. Electronic Ignition, 55,000 BTU (3F10 rectangle), 60,000 BTU (Round), 100,500 BTU (6F40 Rectangle), Propane or Natural Gas, includes Clear Crystal Fire Gems.





3F40 42" Rd. MGP Top Fire Table 42"Wx42"Dx23"H Weight: 95 lbs



3_{YR}



Center Cover Included



EASY ACCESS DRAWER DESIGN

4F00-GLS 25" Round Tempered Glass Surround for 42" & 54" Fire Tables



3F10 36" x 54" Rect. MGP Top Fire Table 36"Wx54"Dx23"H Weight: 102 lbs





4F10-GLS 16" x 32" Tempered Glass Surround for 36" x 54" Fire Table



3F70 54" Rd. MGP Top Fire Table 54"Wx54"Dx23"H Weight: 100 lbs





4F00-GLS 25" Round Tempered Glass Surround for 42" & 54" Fire Tables

AVAILABLE LIFT KITS for 3F10, 3F40, 3F70, CF40 & CF30



Dining Height Lift Kit 27.25"Wx27.25"Dx5"H Combined Height: 28" Weight: 5 lbs



2F50 Balcony Height Lift Kit 27.25"Wx27.25"Dx13"H Combined Height: 36" Weight: 7 lbs



2F00 Bar Height Lift Kit 27.25"Wx27.25"Dx17"H Combined Height: 40" Weight: 8.5 lbs



48" x 84" Rect. MGP Top Fire Table 47.5"Wx85.25"Dx23"H Weight: 172 lbs

3_{YR}





6F20-GLS 16" x 44" Rect. Tempered Glass Surround for 48" x 84" Fire Tables


AVAILABLE LIFT KITS for 6F40



Dining Height Lift Kit 48"Wx27.25"Dx5"H Combined Height: 28" Weight: 6 lbs

STANDARD MARINE GRADE POLYMER SLAT TOP OPTIONS















P3S Classic Graphite

P7S Black

ACCENT MARINE GRADE POLYMER SLAT TOP OPTIONS



Items notated with Color Symbol are available with Accent MGP Top options.







5YR = 5 Year Contract Warranty

FIRE TABLE SELECTION

RUSTIC POLYMER TOP FIRE TABLES & ACCESSORIES

Rustic Polymer colors available only on top surface of Fire Tables (sides will be same color as powdercoat frame except White frames will have Snow MGP side panels). Electronic Ignition, 55,000 BTU (3F10 rectangle), 60,000 BTU (Round), 100,500 BTU (6F40 Rectangle), Propane or Natural Gas, includes Clear Crystal Fire Gems.



3F4042" Rd. Rustic
Polymer Top Fire Table
42"Wx42"Dx23"H
Weight: 97 lbs



3_{YR}

3_{YR}

3_{YR}



Center Cover Included



EASY ACCESS DRAWER DESIGN

4F00-GLS 25" Round Tempered Glass Surround for 42" & 54" Fire Tables



3F1036" x 54" Rect. Rustic Polymer Top Fire Table 36"Wx54"Dx23"H
Weight: 105 lbs





4F10-GLS 16" x 32" Tempered Glass Surround for 36" x 54" Fire Table



3F7054" Rd. Rustic Polymer
Top Fire Table
54"Wx54"Dx23"H
Weight: 123 lbs





4F00-GLS
25" Round Tempered
Glass Surround for
42" & 54" Fire Tables

AVAILABLE LIFT KITS for 3F10, 3F40, 3F70, CF40 & CF30



2F60 Dining Height Lift Kit 27.25"Wx27.25"Dx5"H Combined Height: 28" Weight: 5 lbs



2F50 Balcony Height Lift Kit 27.25"Wx27.25"Dx13"H Combined Height: 36" Weight: 7 lbs



2F00Bar Height Lift Kit
27.25"Wx27.25"Dx17"H
Combined Height: 40"
Weight: 8.5 lbs



6F4048" x 84" Rect. Rustic
Polymer Top Fire Table
47.5"Wx85.25"Dx23.25"H
Weight: 186 lbs





6F20-GLS 16" x 44" Rect. Tempered Glass Surround for 48" x 84" Fire Tables

AVAILABLE LIFT KITS for 6F40



Dining Height Lift Kit 48"Wx27.25"Dx5"H Combined Height: 28" Weight: 6 lbs

RUSTIC POLYMER TOP OPTIONS



Items notated with Rustic Symbol are available with Rustic Polymer Top options.



RG0 Cape Grey



RX0 Boardwalk



RU0 Chestnut



RT0 Teak



RL0 Laguna

FIRE TABLE SELECTION

ORIGINS TOP FIRE TABLE & ACCESSORIES

MGP sides will be same color as powdercoat frame except White frames will have Snow MGP side panels. Electronic Ignition, 55,000 BTU (rectangle), 60,000 BTU (Round), Propane or Natural Gas, includes Clear Crystal Fire Gems.



CF40

36" x 54" Rect. Origins Top Fire Table 36"Wx54"Dx23"H Weight: 134 lbs Center Cover Included

3_{YR}

4F10-GLS

EASY ACCESS DRAWER DESIGN

16" x 32" Tempered Glass Surround for 36" x 54" Fire Table



3_{YR}

CF30 54" Rd. Origins Top Fire Table 54"Wx54"Dx23"H Weight: 148 lbs

Center Cover Included



4F00-GLS

25" Round Tempered Glass Surround for 42" & 54" Fire Tables

AVAILABLE LIFT KITS for 3F10, 3F40, 3F70, CF40 & CF30



2F60

Dining Height Lift Kit 27.25"Wx27.25"Dx5"H Combined Height: 28" Weight: 5 lbs



2F50


Balcony Height Lift Kit 27.25"Wx27.25"Dx13"H Combined Height: 36" Weight: 7 lbs



3 E00

Bar Height Lift Kit 27.25"Wx27.25"Dx17"H Combined Height: 40" Weight: 8.5 lbs

ORIGINS FIRE TABLE TOP OPTIONS







A33 Nordic

A31 New Concrete

A32 Palermo

Trash/Towel Receptacle

Marine Grade Polymer (MGP)/ Powdercoated Aluminum Frame • Stainless Steel Hardware



Accent MGP colors available only on the two horizontal surfaces of the Trash/Towel Receptacle (sides will be same color as powdercoat frame except Textured White frames will have Snow MGP side panels). Rustic Polymer colors not available on Trash/Towel Receptacle.





00

Trash/Towel Receptacle 27.5"Wx20.5"Dx40"H Item Weight: 64 lbs



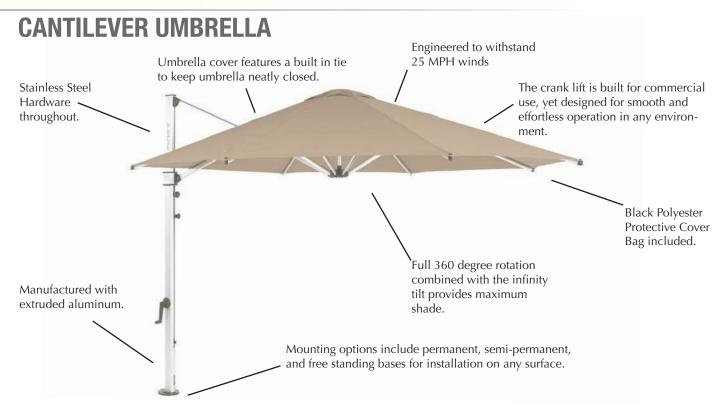
TRASH ONLY
TOWELS ONLY
RECYCLE ONLY

30 Gallon Plastic Bin and set of 3 adhesive placards included.



TURES & BENEFITS UMBRELLAS

BRELLAS ON PP. 48-50



CANTILEVER FRAME COLOR

CANTILEVER COVER FABRIC OPTIONS

(Cantilever Umbrella only available in the fabrics shown below.)




Matte Silver

13F Navy Grade: B Coordinating Cushion Fabric: 13A Navy




66F Capri Grade: B Coordinating Cushion Fabric: 66A Azure



17F Linen Grade: B Coordinating Cushion



6F White Grade: B Coordinating Cushion Fabric: 17A Champagne Fabric: 6A White



99F Cadet Gray Grade: B



5F Black Grade: B Coordinating Cushion Fabric: 5A Black


COMMERCIAL MARKET UMBRELLAS



Simple yet effective, our unique and patented (US 8,230,869 / 8,302,616) mechanisms allow you to raise and lower your umbrella by simply pulling on the ribs or pushing on the fabric. This design is especially helpful with the use of larger dining tables where access to the umbrella crank is limited. It also adds to the durability and aesthetics of the umbrella.

Cantilever Umbrella

Aluminum Frame • Stainless Steel Hardware • Fabrics limited to six acrylic fabrics shown on opposite page





3_{YR}

CAUM 11' Cantilever Umbrella Weight: 95 lbs



CABA
33" x 34" Square Galvanized Steel Base w/
Wheels
Weight: 94 lbs (before pavers installed)

*NOTE: (12) 16"x16" x 2" Pavers required, not included. Base holds 3 pavers or 105lbs minimum per quadrant)



CAMPDeck Mounting Plate




CAGM In-Ground Mount

*Must be installed by Professional installer

Commercial Market Umbrella Collection

Aluminum Frame • Patented Mechanism • Available in Sunbrella® Stock Book Program





Important: All umbrellas must be securely fastened to an appropriate base and closed and tied securely during heavy winds

COMMERCIAL MARKET UMBRELLA TEXTURED POWDERCOAT FRAME COLOR OPTIONS



Umbrella Base Selection (For Commercial Market Umbrellas Only)



#12 24" Square Steel Market Base Item Weight: 55 lbs. 24" square, 5/16" thick Overall Height: 10.5"

#W White #T Graphite #6 Snow #D Desert #8 Black #F Storm #Y Warm Grey #J Beachwood #K Kona

Free-standing and under table use



#38 21" Round Weighted Base w/ Wheels
Item Weight: 80 lbs.
21" Diameter
Overall Height: 14.5"

#W White (coordinates with White, Snow & Warm Grey) #8 Black #T Graphite (coordinates with Storm and Graphite) #Z Bronze (coordinates with Kona, Beachwood & Desert).

Free-Standing & under table use (excluding tables using 2280 Legs)



#13 16" Weighted Base w/ Handle Item Weight: 45 lbs. 16" Diameter Overall Height: 6"

#W White (coordinates with White, Snow & Warm Grey) #8 Black #0TT Graphite (coordinates with Storm and Graphite) #Z Bronze (coordinates with Kona, Beachwood & Desert).

Under table use only



#37 24" Round Weighted Base w/ Wheels
Item Weight: 120 lbs.
24" Diameter

#W White (coordinates with White, Snow & Warm Grey) #8 Black

Overall Height: 20.25"

#T Graphite (coordinates with Storm and Graphite) #Z Bronze (coordinates with Kona, Beachwood & Desert).

Free-Standing use only

Furniture Accessories



PCMS 23.5" x 75" Universal Chaise Pad



HDPL 10.5" x 23"Attachable Pillow

Our HDPL can be used as a head pillow on our chaises and chairs, it also functions as a lumbar pillow. The elastic strap makes sure the pillow stays in place.



LPLW 12"x24" Lumbar Pillow



HPLW 17" Throw Pillow



TPLW 20" Throw Pillow



1ABP 21" x 6" Bolster Pillow



ADA0-PLG
Tall legs plugs to raise overall table height for ADA-compliance on select Tables. See table pages. (Set of 4)



For extra windy locations we offer a 10 lb Weighted Add-On Bar for Sling and Strap Collections.



SPRDBR3 Spreader Bar Tool for replacing slings



ANC0 Bench Anchor Kit (Set of 4)



SLGSTR01 Sling Starter Tools for Replacing Slings (set of 3) See price index for details

5_{YR}

Table Selection

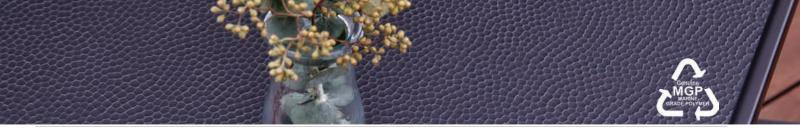
OBSCURE ACRYLIC ACCESSORY TABLES



3_{YR}

TEXTURED POWDERCOAT FRAME COLOR OPTIONS





VALUE HAMMERED MARINE GRADE POLYMER TOP TABLES

Dining, Balcony & Bar Heights. All dining, balcony and bar tables feature umbrella holes. Heights listed below represent the overall height. Mix and match table top and leg color combinations. See available MGP colors on opposite page.

3_{YR}

3_{YR}

3_{YR}

3_{YR}



TOP ONLY

• **H980**... 30" Rd. Table Top Only

Legs Only

- 2W20LEG... Dining Height Legs only, 28.5"H
- 3W20LEG... Balcony Height Legs only, 36.5"H
- 4W20LEG... Bar Height Legs only, 40.5"H

• **H980**... 30" Rd. Table Top Only

PEDESTAL BASE ONLY

- 2X20BAS... Dining Height Base only, 28.5"H
- 3X20BAS... Balcony Height Base only, 36.5"H
- 4X20BAS... Bar Height Base only, 40.5"H

TOP ONLY

• **H980**... 30" Rd. Table Top Only

80LB WEIGHTED PEDESTAL BASE ONLY

- 2P20BAS... Dining Height Base only, 28.5"H
- 3P20BAS... Balcony Height Base only, 36.5"H
- 4P20BAS... Bar Height Base only, 40.5"H



• **H940**... 42" Rd. Table Top Only

LEGS ONLY

- 2W50LEG... Dining Height Legs only, 28.5"H
- 3W50LEG... Balcony Height Legs only, 36.5"H
- 4W50LEG... Bar Height Legs only, 40.5"H



PEDESTAL BASE ONLY

- 2X20BAS... Dining Height Base only, 28.5"H
- 3X20BAS... Balcony Height Base only, 36.5"H
- 4X20BAS... Bar Height Base only, 40.5"H



TOP ONLY

• H940... 42" Rd. Table Top Only

80LB WEIGHTED PEDESTAL BASE ONLY

- 2P20BAS... Dining Height Base only, 28.5"H
- 3P20BAS... Balcony Height Base only, 36.5"H
- 4P20BAS... Bar Height Base only, 40.5"H



TOP ONLY

• H910... 36" Sq. Table Top Only

- 2W50LEG... Dining Height Legs only, 28.5"H
- 3W50LEG... Balcony Height Legs only, 36.5"H

3_{YR}

3_{YR}

3_{YR}

3_{YR}

3_{YR}

3_{YR}

• 4W50LEG... Bar Height Legs only, 40.5"H

TOP ONLY

• **H910**... 36" Sq. Table Top Only

PEDESTAL BASE ONLY

- 2X20BAS... Dining Height Base only, 28.5"H
- 3X20BAS... Balcony Height Base only, 36.5"H
- 4X20BAS... Bar Height Base only, 40.5"H

TOP ONLY

• **H910**... 36" Sq. Table Top Only

80LB WEIGHTED PEDESTAL BASE ONLY

- 2P20BAS... Dining Height Base only, 28.5"H
- 3P20BAS... Balcony Height Base only, 36.5"H
- 4P20BAS... Bar Height Base only, 40.5"H



DINING TABLE

•49B0... 48" Rd. Dining Height Table



TOP ONLY

• **H990**... 48" Rd. Table Top Only

PEDESTAL BASE ONLY

- 2X20BAS... Dining Height Base only, 28.5"H
- 3X20BAS... Balcony Height Base only, 36.5"H
- 4X20BAS... Bar Height Base only, 40.5"H



TOP ONLY

• **H990**... 48" Rd. Table Top Only

120LB WEIGHTED PEDESTAL BASE ONLY

- 2P50BAS... Dining Height Base only, 29"H
- 3P50BAS... Balcony Height Base only, 37"H
- 4P50BAS... Bar Height Base only, 41"H



Dining Table • **H9D0**... 42" x 84" Oval Dining Height Table

HAMMERED MARINE GRADE POLYMER TOP OPTIONS



3_{YR}

P5M Snow PYM Warm Grey



P6M

P4M Beachwood



PFM



P3M P7M Classic Graphite Black



MARINE GRADE POLYMER TOP TABLES - SLAT

3_{YR}

3_{YR}

Accessory, Coffee, Dining, Balcony & Bar Heights. All coffee, dining, balcony and bar tables feature umbrella holes unless otherwise noted. End tables have no holes. Heights listed below represent the overall height. Mix and match table top and leg color combinations. Accent MGP colors available on items marked below. See available colors on p. 55. MGP Top Fire Tables shown on p. 45.



200...17" Square **End Table** Overall Height: 18" (smooth top only)



6M90...17.5" Square Side Table Overall Height: 24.25" (smooth top only)

3_{YR}

3_{YR}



5100...18" Square **End Table** Overall Height: 19.5" (smooth top only)



18N0...18" Round **End Table** Overall Height: 18.5" (smooth top only)



5210...10"x27" Rect. Chaise Table Overall Height: 19.5"

3_{YR}



5140...21" Round **End Table** Overall Height: 19.5"

3_{YR}



3_{YR} **5000...**21" Square **End Table** Overall Height: 19.5"



5W80...23" Round **End Table** Overall Height: 19.75" (smooth top only)



NL80...23" Round **End Table** Overall Height: 19.5" (smooth top only)



50F0... 28.5"x28.5" Square Attachable Accessory Table, no hole (Compatible with Leeward & Larssen Cushion Sectionals) Overall Height: 14"



50N0... 28.5"x28.5" Square Attachable Corner Table, no hole (Compatible with Leeward & Larssen Cushion Sectionals) Overall Height: 21.5"



50W0..21" x 42" Rect. Coffee Table, no hole Overall Height: 18"



3_{YR} 5W90...24" x 42" Oval Coffee Table, no hole Overall Height: 19.75" (smooth top only)



NL30...24" x 42" Oval Coffee Table, no hole Overall Height: 19.5" (smooth top only)



50Q0...24" x 48" Rect. Coffee Table, no hole Overall Height: 18"



TOP ONLY

• T300...18" x 54" Rect. Table Top Only

PARSONS LEGS ONLY

- 5M00LEG... Dining Height Legs only, 29"H
- 6M00LEG... Balcony Height Legs only, 37"H
- 7M00LEG... Bar Height Legs only, 41"H



TOP ONLY NEW!

• TT20...36" Round Table Top Only

LEGS ONLY

• 2W50LEG... Dining Height Legs only, 28.5"H

3_{YR}

- 3W50LEG... Balcony Height Legs only, 36.5"H
- 4W50LEG... Bar Height Legs only, 40.5"H

TOP ONLY NEW!

• TT20...36" Round Table Top Only

PEDESTAL BASE ONLY

- 2X20BAS... Dining Height Base only, 28.5"H
- 3X20BAS... Balcony Height Base only, 36.5"H
- 4X20BAS... Bar Height Base only, 40.5"H

TOP ONLY

• T110...36" Square Table Top Only

LEGS ONLY

- 2W50LEG... Dining Height Legs only, 28.5"H
- 3W50LEG... Balcony Height Legs only, 36.5"H
- 4W50LEG... Bar Height Legs only, 40.5"H



3_{YR}

• T110...36" Square Table Top Only

PEDESTAL BASE ONLY

- 2X20BAS... Dining Height Base only, 28.5"H
- 3X20BAS... Balcony Height Base only, 36.5"H
- 4X20BAS... Bar Height Base only, 40.5"H



TOP ONLY

TOP ONLY NEW!

• TT20...36" Round Table Top Only

80LB WEIGHTED PEDESTAL BASE ONLY

• 2P20BAS... Dining Height Base only, 28.5"H

• 4P20BAS... Bar Height Base only, 40.5"H

• 3P20BAS... Balcony Height Base only, 36.5"H

• T110...36" Square Table Top Only

80LB WEIGHTED PEDESTAL BASE ONLY

- 2P20BAS... Dining Height Base only, 28.5"H
- 3P20BAS... Balcony Height Base only, 36.5"H

• 4P20BAS... Bar Height Base only, 40.5"H



• TT10...36" Square Table Top Only

PARSONS LEGS ONLY

- 8M00LEG... Coffee Height Legs only, 18"H
- 5M00LEG... Dining Height Legs only, 29"H
- 6M00LEG... Balcony Height Legs only, 37"H
- 7M00LEG... Bar Height Legs only, 41"H



MGF

TOP ONLY

3_{YR} • T120...42" Round Table Top Only

- 2W50LEG... Dining Height Legs only, 28.5"H
- 3W50LEG... Balcony Height Legs only, 36.5"H

3_{YR}

3_{YR}

3_{YR}

• 4W50LEG... Bar Height Legs only, 40.5"H



TOP ONLY

• T120...42" Round Table Top Only

PEDESTAL BASE ONLY

- 2X20BAS... Dining Height Base only, 28.5"H
- 3X20BAS... Balcony Height Base only, 36.5"H
- 4X20BAS... Bar Height Base only, 40.5"H



TOP ONLY

• T120...42" Round Table Top Only

80LB WEIGHTED PEDESTAL BASE ONLY

- 2P20BAS... Dining Height Base only, 28.5"H
- 3P20BAS... Balcony Height Base only, 36.5"H
- 4P20BAS... Bar Height Base only, 40.5"H

TOP ONLY

TOP ONLY

3_{YR}

3_{YR}

3_{YR}

3_{YR}

• T320...42" Round Table Top Only

PARSONS LEGS ONLY

- 8M00LEG... Coffee Height Legs only, 19"H
- 5M00LEG... Dining Height Legs only, 30"H
- 6M00LEG... Balcony Height Legs only, 37.5"H
- 7M00LEG... Bar Height Legs only, 41"H

80LB WEIGHTED PEDESTAL BASE ONLY

• 4P20BAS... Bar Height Base only, 40.5"H

• 2P20BAS... Dining Height Base only, 28.5"H

• 3P20BAS... Balcony Height Base only, 36.5"H

• TP90...42" Square Table Top Only



• T090...42" Square Table Top Only

LEGS ONLY

- 3730LEG... Coffee Height Legs only, 18"H
- 3850LEG... Dining Height Legs only, 29"H
- 38100LG... Balcony Height Legs only, 37"H
- 38000LG... Bar Height Legs only, 41"H



TOP ONLY 3_{YR}

• TP90...42" Square Table Top Only

PEDESTAL BASE ONLY

- 2X20BAS... Dining Height Base only, 28.5"H
- 3X20BAS... Balcony Height Base only, 36.5"H
- 4X20BAS... Bar Height Base only, 40.5"H



TOP ONLY

•TM80... 48" Round Table Top Only

3_{YR}

- 120LB WEIGHTED PEDESTAL BASE ONLY • 2P50BAS... Dining Height Base only, 29"H
- 3P50BAS... Balcony Height Base only, 37"H
- 4P50BAS... Bar Height Base only, 41"H



•TM80... 48" Round Table Top Only

• 2280LEG... Dining Height Legs only, 28"H



TOP ONLY

TM80... 48" Round Table Top Only

PEDESTAL BASE ONLY

- 2X20BAS... Dining Height Base only, 28.5"H
- 3X20BAS... Balcony Height Base only, 36.5"H
- 4X20BAS... Bar Height Base only, 40.5"H





• T020.. 54" Round Table Top Only

LEGS ONLY

• 3730LEG... Coffee Height Legs only, 18"H

• 3850LEG... Dining Height Legs only, 29"H

• 38100LG... Balcony Height Legs only, 37"H

• 38000LG... Bar Height Legs only, 41"H



TOP ONLY

• TP20.. 54" Round Table Top Only

120LB WEIGHTED PEDESTAL BASE ONLY

• 2P50BAS... Dining Height Base only, 29"H

• 3P50BAS... Balcony Height Base only, 37"H

• 4P50BAS... Bar Height Base only, 41"H



5_{YR}

3_{YR}

 $\mathbf{3}_{\text{YR}}$

3_{YR}

• 1P80...32" x 64" Rect. Top Picnic Table

Overall Height: 29" Overall Footprint: 64" x 66"



TOP ONLY

• TM30... 36" x 64" Rect. Top Table

PARSONS LEGS ONLY

• 8M00LEG... Coffee Height Legs only, 18"H

• 5M00LEG... Dining Height Legs only, 29"H

• 6M00LEG... Balcony Height Legs only, 37"H

• 7M00LEG... Bar Height Legs only, 41"H



TOP ONLY

• TM00... 62" Hexagonal Table Top Only

LEGS ONLY

• 2M00LEG... Dining Height Legs only, 28"H

• 3M00LEG... Balcony Height Legs only, 36"H

• 4M00LEG... Bar Height Legs only, 40"H



TOP ONLY

• TM40.. 64" Round Table Top Only

LEGS ONLY

• 2M00LEG... Dining Height Legs only, 28.5"H

• 3M00LEG... Balcony Height Legs only, 36.5"H

• 4M00LEG... Bar Height Legs only, 40.5"H



TOP ONLY

• T160... 64" Square Table Top Only

LEGS ONLY

• 3850LEG... Dining Height Legs only, 29"H

• 38100LG... Balcony Height Legs only, 37"H

• 38000LG... Bar Height Legs only, 41"H



TOP ONLY NEW!

3_{YR}

3_{YR}

3_{YR}

3_{YR}

• TMB0... 42"x84" Rect.Table Top Only

PARSONS LEGS ONLY

3_{YR}

• 5ML0LEG... Dining Height Legs only, 29"H

6ML0LEG... Balcony Height Legs only, 37"H

• 7ML0LEG... Bar Height Legs only, 41"H



TOP ONLY

• TMK0...48" x 96" Rect. Table Top Only

PARSONS LEGS ONLY

• 5ML0LEG... Dining Height Legs only, 29"H

• 6ML0LEG... Balcony Height Legs only, 37"H • 7ML0LEG... Bar Height Legs only, 41"H



3_{YR}

5290 42"x120" Extension Table (Slat top only)

Overall Height: 29.25"



42"x88" overall when not extended

Two drop-in leaves included | Leaves store under each end

STANDARD MARINE GRADE POLYMER SLAT TOP OPTIONS



PYS Warm Grev















P5S Snow

P6S Desert

P4S Beachwood

P1S Kona

PFS Storm

P3S Classic Graphite

P7S Black

ACCENT MARINE GRADE POLYMER SLAT TOP OPTIONS



Items notated with Color Symbol are available with Accent MGP Top options.









PCS Cranberry

PHS Hunter


PQS Aqua

PNS Navy



Symbol notates Dining table can be made ADA-Compliant using ADAO-PLG plugs shown on p.51





3_{YR}

Square Top Dash Pattern



Round Top Dash Pattern



Rectangular Top Dash Pattern

MARINE GRADE POLYMER TOP TABLES - DASH

3_{YR}

Accessory, Coffee, Dining, Balcony & Bar Heights. All coffee, dining, balcony and bar tables feature umbrella holes unless otherwise noted. End tables have no holes. Heights listed below represent the overall height. Mix and match table top and leg color combinations. Accent MGP colors available on items marked below. See available colors on p. 58.



200...17" Square End Table Overall Height: 18" (smooth top only)



6M90...17.5" Square Side Table Overall Height: 24.25"

(smooth top only)



5100...18" Square **End Table** Overall Height: 19.5" (smooth top only)



18N0...18" Round **End Table** Overall Height: 18.5" (smooth top only)



5210...10"x27" Rect. Chaise Table Overall Height: 19.5"



5000...21" Square **End Table** Overall Height: 19.5"



3_{YR} 5W80...23" Round **End Table** Overall Height: 19.75"



50W0..21" x 42" Rect. Coffee Table, Overall Height: 19.5" no hole (smooth top only) Overall Height: 18"



5W90...24" x 42" Oval Coffee Table, no hole Overall Height: 19.75" (smooth top only)



NL30...24" x 42" Oval Coffee Table, no hole Overall Height: 19.5" (smooth top only)



50Q0...24" x 48" Rect. Coffee Table, no hole Overall Height: 18"

3_{YR}



TOP ONLY NEW!

• TT20... 36" Round Table Top Only

- **LEGS ONLY** • 2W50LEG... Dining Height Legs only, 28.5"H
- 3W50LEG... Balcony Height Legs only, 36.5"H
- 4W50LEG... Bar Height Legs only, 40.5"H



TOP ONLY NEW!

• TT20... 36" Round Table Top Only

80LB WEIGHTED PEDESTAL BASE ONLY

- 2P20BAS... Dining Height Base only, 28.5"H
- 3P20BAS... Balcony Height Base only, 36.5"H
- 4P20BAS... Bar Height Base only, 40.5"H



TOP ONLY **NEW!**

3_{YR}

3_{YR}

• TT20... 36" Round Table Top Only

PEDESTAL BASE ONLY

- 2X20BAS... Dining Height Base only, 28.5"H
- 3X20BAS... Balcony Height Base only, 36.5"H
- 4X20BAS... Bar Height Base only, 40.5"H



• T110...36" Square Table Top Only

LEGS ONLY

- 2W50LEG... Dining Height Legs only, 28.5"H
- 3W50LEG... Balcony Height Legs only, 36.5"H
- 4W50LEG... Bar Height Legs only, 40.5"H



TOP ONLY

• T110...36" Square Table Top Only

PEDESTAL BASE ONLY

- 2X20BAS... Dining Height Base only, 28.5"H
- 3X20BAS... Balcony Height Base only, 36.5"H
- 4X20BAS... Bar Height Base only, 40.5"H



3_{YR}

3_{YR}

3_{YR}

3_{YR}

3_{YR}

3_{YR}

3_{YR}

3_{YR}

3_{YR}

TOP ONLY

• T110...36" Square Table Top Only

80LB WEIGHTED PEDESTAL BASE ONLY

• 2P20BAS... Dining Height Base only, 28.5"H

3_{YR}

3_{YR}

3_{YR}

3_{YR}

3_{YR}

3_{YR}

3_{YR}

- 3P20BAS... Balcony Height Base only, 36.5"H
- 4P20BAS... Bar Height Base only, 40.5"H



PARSONS LEGS ONLY

- 8M00LEG... Coffee Height Legs only, 18"H
- 5M00LEG... Dining Height Legs only, 29"H
- 6M00LEG... Balcony Height Legs only, 37"H
- 7M00LEG... Bar Height Legs only, 41 H



TOP ONLY

• T120...42" Round Table Top Only

LEGS ONLY

- 2W50LEG... Dining Height Legs only, 28.5"H
- 3W50LEG... Balcony Height Legs only, 36.5"H
- 4W50LEG... Bar Height Legs only, 40.5"H



TOP ONLY

• T120...42" Round Table Top Only

PEDESTAL BASE ONLY

- 2X20BAS... Dining Height Base only, 28.5"H
- 3X20BAS... Balcony Height Base only, 36.5"H
- 4X20BAS... Bar Height Base only, 40.5"H



TOP ONLY

- 80LB WEIGHTED PEDESTAL BASE ONLY
- 2P20BAS... Dining Height Base only, 28.5"H
- 3P20BAS... Balcony Height Base only, 36.5"H
- 4P20BAS... Bar Height Base only, 40.5"H



TOP ONLY

• T320...42" Round Table Top Only

• T120...42" Round Table Top Only

PARSONS LEGS ONLY

- 8M00LEG... Coffee Height Legs only, 19"H
- 5M00LEG... Dining Height Legs only, 30"H
- 6M00LEG... Balcony Height Legs only, 37.5"H
- 7M00LEG... Bar Height Legs only, 41"H



TOP ONLY

• TP90...42" Square Table Top Only

PEDESTAL BASE ONLY

- 2X20BAS... Dining Height Base only, 28.5"H
- 3X20BAS... Balcony Height Base only, 36.5"H
- 4X20BAS... Bar Height Base only, 40.5"H



TOP ONLY

• T090...42" Square Table Top Only

LEGS ONLY (5

- 3730LEG... Coffee Height Legs only, 18"H
- 3850LEG... Dining Height Legs only, 29"H
- 38100LG... Balcony Height Legs only, 37"H
- 38000LG... Bar Height Legs only, 41 H



MĢP

TOP ONLY

• TP90...42" Square Table Top Only

80LB WEIGHTED PEDESTAL BASE ONLY

- 2P20BAS... Dining Height Base only, 28.5"H
- 3P20BAS... Balcony Height Base only, 36.5"H
- 4P20BAS... Bar Height Base only, 40.5"H





TOP ONLY

• 2280LEG... Dining Height Legs only, 28"H

TM80... 48" Round Table Top Only



TOP ONLY

• TM80... 48" Round Table Top Only

- PEDESTAL BASE ONLY • 2X20BAS... Dining Height Base only, 28.5"H
- 3X20BAS... Balcony Height Base only, 36.5"H
- 4X20BAS... Bar Height Base only, 40.5"H



TOP ONLY

•TM80... 48" Round Table Top Only

120LB WEIGHTED PEDESTAL BASE ONLY

- 2P50BAS... Dining Height Base only, 29"H
- 3P50BAS... Balcony Height Base only, 37"H
- **4P50BAS**... Bar Height Base only, 41 H



TOP ONLY

• T020... 54" Round Table Top Only

LEGS ONLY 🖔

- 3730LEG... Coffee Height Legs only, 18"H
- 3850LEG... Dining Height Legs only, 29"H 38100LG... Balcony Height Legs only, 37"H
- 38000LG... Bar Height Legs only, 41 H



TOP ONLY

• TP20... 54" Round Table Top Only

120LB WEIGHTED PEDESTAL BASE ONLY

- 2P50BAS... Dining Height Base only, 29"H
- 3P50BAS... Balcony Height Base only, 37"H
- 4P50BAS... Bar Height Base only, 41 H



Symbol notates Dining table can be made ADA-Compliant using ADAO-PLG plugs shown on p.51



• TM30... 36" x 64" Rect. Table Top Only

PARSONS LEGS ONLY

- 8M00LEG... Coffee Height Legs only, 18"H
- 5M00LEG... Dining Height Legs only, 29"H
- 6M00LEG... Balcony Height Legs only, 37"H
- 7M00LEG... Bar Height Legs only, 41"H



TOP ONLY

• TM40... 64" Round Table Top Only

LEGS ONLY

- 2M00LEG... Dining Height Legs only, 28.5"H
- 3M00LEG... Balcony Height Legs only, 36.5"H

3_{YR}

• 4M00LEG... Bar Height Legs only, 40.5"H



TOP ONLY **NEW!**

3_{YR}

• TMB0... 42"x84" Rect. Table Top Only

PARSONS LEGS ONLY

- 5ML0LEG... Dining Height Legs only, 29"H
- 6ML0LEG... Balcony Height Legs only, 37"H
- 7ML0LEG... Bar Height Legs only, 41"H



TOP ONLY

3_{YR}

• TMK0...48" x 96" Rect. Table Top Only

PARSONS LEGS ONLY

- 5ML0LEG... Dining Height Legs only, 29"H
- 6ML0LEG... Balcony Height Legs only, 37"H
- 7ML0LEG... Bar Height Legs only, 41"H

STANDARD MGP DASH TOP OPTIONS



















P5D Snow

PYD Warm Grey P6D Desert

P4D Beachwood P1D Kona

PFD Storm

P3D Classic Graphite

P7D Black

ACCENT MGP DASH TOP OPTIONS



Items notated with Color Symbol are available with Accent MGP Top options.



PCD Cranberry PHD Hunter







PQD Aqua

PND Navy



RUSTIC POLYMER TOP TABLES

Accessory, Coffee, Dining, Balcony & Bar Heights. All coffee, dining, balcony and bar tables feature umbrella holes unless otherwise noted. End tables have no holes. Heights listed below represent the overall height. See available colors on p. 61. Rustic Polymer Top Fire Tables shown on p.46.



5210... 10"x27" Rect. Chaise Table Overall Height: 19.5" (smooth top only)



3_{YR} 6M90... 17.5" Square Side Table Overall Height: 24.25" (smooth top only)



3_{YR} **5000**... 21" Square **End Table** Overall Height: 19.5"



5140... 21" Round **End Table** Overall Height: 19.5"



3YR **5W80**...23" Round **End Table** Overall Height: 19.75" (smooth top only)



3_{YR} NL80...23" Round **End Table** Overall Height: 19.75" (smooth top only)



3_{YR} **50F0...** 28.5"x28.5" Square Attachable Accessory Table, no hole (Compatible with Leeward & Larssen Cushion Sectionals) Overall Height: 14"



50N0... 28.5"x28.5" Square Attachable Corner Table, no hole (Compatible with Leeward & Larssen Cushion Sectionals) Overall Height: 21.5"



50W0... 21" x 42" Rect. Coffee Table, no hole Overall Height: 18"



5W90...24" x 42" Oval Coffee Table, no hole Overall Height: 19.75" (smooth top only)



NL30...24" x 42" Oval Coffee Table, no hole Overall Height: 19.75" (smooth top only)



3_{YR} **50Q0**...24" x 48" Coffee Table, no hole

Overall Height: 18"



TOP ONLY

TOP ONLY NEW!

3_{YR}

3_{YR}

• T300...18" x 54" Rect. Table Top Only

PARSONS LEGS ONLY

- 5M00LEG... Dining Height Legs only, 29"H
- 6M00LEG... Balcony Height Legs only, 37"H
- 7M00LEG... Bar Height Legs only, 41"H



TOP ONLY **NEW!**

• TT20...36" Round Table Top Only

LEGS ONLY

- 2W50LEG... Dining Height Legs only, 28.5"H
- 3W50LEG... Balcony Height Legs only, 36.5"H
- 4W50LEG... Bar Height Legs only, 40.5"H



• TT20... 36" Round Table Top Only

- **80LB WEIGHTED PEDESTAL BASE ONLY**
- 2P20BAS... Dining Height Base only, 28.5"H
- 3P20BAS... Balcony Height Base only, 36.5"H • 4P20BAS... Bar Height Base only, 40.5"H

TOP ONLY NEW!

3_{YR}

3_{YR}

3_{YR}

3_{YR}

3_{YR}

• TT20... 36" Round Table Top Only

PEDESTAL BASE ONLY

- 2X20BAS... Dining Height Base only, 28.5"
- 3X20BAS... Balcony Height Base only, 36.5"
- 4X20BAS... Bar Height Base only, 40.5"



TOP ONLY

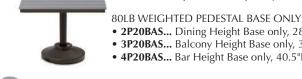
3_{YR}

• T110... 36" Square Table Top Only



TOP ONLY

- T110...36" Square Table Top Only
- 2W50LEG... Dining Height Legs only, 28.5"H • 3W50LEG... Balcony Height Legs only, 36.5"H
- 4W50LEG... Bar Height Legs only, 40.5"H



• 2P20BAS... Dining Height Base only, 28.5"H

- 3P20BAS... Balcony Height Base only, 36.5"H
- 4P20BAS... Bar Height Base only, 40.5"H



TOP ONLY

• T110... 36" Square Table Top Only

PEDESTAL BASE ONLY

- 2X20BAS... Dining Height Base only, 28.5"H
- 3X20BAS... Balcony Height Base only, 36.5"H
- 4X20BAS... Bar Height Base only, 40.5"H



3_{YR}

• TT10... 36" Square Table Top Only

PARSONS LEGS ONLY

- 8M00LEG...Coffee Height Legs only, 18"H
- 5M00LEG...Dining Height Legs only, 29"H
- 6M00LEG...Balcony Height Legs only, 37"H
- 7M00LEG...Bar Height Legs only, 41"H



TOP ONLY

• T120...42" Round Table Top Only

LEGS ONLY

- 2W50LEG... Dining Height Legs only, 28.5"H
- 3W50LEG... Balcony Height Legs only, 36.5"H
- 4W50LEG... Bar Height Legs only, 40.5"H



TOP ONLY

• T120...42" Round Table Top Only

PEDESTAL BASE ONLY

- 2X20BAS... Dining Height Base only, 28.5"H
- 3X20BAS... Balcony Height Base only, 36.5"H
- 4X20BAS... Bar Height Base only, 40.5"H



TOP ONLY

3_{YR}

3_{YR}

• T120...42" Round Table Top Only

80LB WEIGHTED PEDESTAL BASE ONLY

- 2P20BAS... Dining Height Base only, 28.5"H
- 3P20BAS... Balcony Height Base only, 36.5"H
- 4P20BAS... Bar Height Base only, 40.5"H



- PARSONS LEGS ONLY • 8M00LEG... Coffee Height Legs only, 19"H
- 5M00LEG... Dining Height Legs only, 30"H
- 6M00LEG... Balcony Height Legs only, 37.5"H
- 7M00LEG... Bar Height Legs only, 41"H



• TP90...42" Square Table Top Only

PEDESTAL BASE ONLY

- 2X20BAS... Dining Height Base only, 28.5"H
- 3X20BAS... Balcony Height Base only, 36.5"H
- 4X20BAS... Bar Height Base only, 40.5"H



TOP ONLY

3_{YR}

3_{YR}

• TP90...42" Square Table Top Only

80LB WEIGHTED PEDESTAL BASE ONLY

- 2P20BAS... Dining Height Base only, 28.5"H
- 3P20BAS... Balcony Height Base only, 36.5"H
- 4P20BAS... Bar Height Base only, 40.5"H



TOP ONLY

•TM80... 48" Round Table Top Only

LEGS ONLY

• 2280LEG... Dining Height Legs only, 28"H



TOP ONLY

3_{YR}

•TM80... 48" Round Table Top Only

PEDESTAL BASE ONLY

- 2X20BAS... Dining Height Base only, 28.5"H
- 3X20BAS... Balcony Height Base only, 36.5"H
- 4X20BAS... Bar Height Base only, 40.5"H



TOP ONLY

TOP ONLY

LEGS ONLY

3_{YR}

3_{YR}

•TM80... 48" Round Table Top Only

• T090...42" Square Table Top Only

• 3730LEG... Coffee Height Legs only, 18"H

• 3850LEG... Dining Height Legs only, 29"H

• 38100LG... Balcony Height Legs only, 37"H • 38000LG... Bar Height Legs only, 41"H

120LB WEIGHTED PEDESTAL BASE ONLY

- 2P50BAS... Dining Height Base only, 29"H
- 3P50BAS... Balcony Height Base only, 37"H
- 4P50BAS... Bar Height Base only, 41"H



TOP ONLY

• T020...54" Round Table Top Only

3_{YR}

5YR

TOP ONLY

3_{YR}

• TP20...54" Round Table Top Only



- 3730LEG... Coffee Height Legs only, 18"H
- 3850LEG... Dining Height Legs only, 29"H
- 38100LG... Balcony Height Legs only, 37"H
- 38000LG... Bar Height Legs only, 41"H

120LB WEIGHTED PEDESTAL BASE ONLY

- 2P50BAS... Dining Height Base only, 29"H
- 3P50BAS... Balcony Height Base only, 37"H
- 4P50BAS... Bar Height Base only, 41"H



1P80...32" x 64" Rect. Top Picnic Table

Overall Height: 29" Overall Footprint: 64" x 66"



TOP ONLY

3_{YR}

• TM30... 36" x 64" Rect. Table Top Only

PARSONS LEGS ONLY

- 8M00LEG... Coffee Height Legs only, 18"H
- 5M00LEG... Dining Height Legs only, 29"H
- 6M00LEG... Balcony Height Legs only, 37"H
- 7M00LEG... Bar Height Legs only, 41"H



TOP ONLY

3_{YR}

• TM00... 62" Hexagonal Table Top Only

LEGS ONLY

- 2M00LEG... Dining Height Legs only, 28"H
- 3M00LEG... Balcony Height Legs only, 36"H
- 4M00LEG... Bar Height Legs only, 40"H



TOP ONLY

3_{YR}

• TM40... 64" Round Table Top Only

LEGS ONLY

- 2M00LEG...Dining Height Legs only, 28.5"H
- 3M00LEG...Balcony Height Legs only, 36.5"H
- 4M00LEG...Bar Height Legs only, 40.5"H



TOP ONLY

3_{YR}

• T160... 64" Square Table Top Only

LEGS ONLY 🕭

- 3850LEG... Dining Height Legs only, 29"H
- 38100LG... Balcony Height Legs only, 37"H
- 38000LG... Bar Height Legs only, 41"H



TOP ONLY **NEW!**

3_{YR}

• TMB0... 42"x84" Rect. Table Top Only

PARSONS LEGS ONLY

- 5ML0LEG... Dining Height Legs only, 29"H
- 6ML0LEG... Balcony Height Legs only, 37"H
- 7ML0LEG... Bar Height Legs only, 41"H

Symbol notates Dining table can be made ADA-Compliant using ADAO-PLG plugs shown on p.51



• TMK0...48" x 96" Rect. Table Top Only

PARSONS LEGS ONLY

• 5ML0LEG... Dining Height Legs only, 29"H

• 6ML0LEG... Balcony Height Legs only, 37"H

• 7ML0LEG... Bar Height Legs only, 41"H



5290... 42"x120" Extension Table

Overall Height: 29.25"

42"x88" overall when not extended Two drop-in leaves included Leaves store under each end




RUSTIC POLYMER TOP OPTIONS



Items notated with Rustic Symbol are available with Rustic Polymer Top options.











 $\mathbf{3}_{\text{YR}}$



ORIGINS TOP TABLES

Accessory, Coffee, Dining, Balcony & Bar Heights. All coffee, dining, balcony and bar tables feature umbrella holes unless otherwise noted. End tables have no hole. Heights listed below represent the overall height. Origins Top Fire Table Shown on p.47.



CT10...21" Round End Table

Overall Height: 19.5"



CTW0...21"x42" Rect. Coffee Table, no hole

Overall Height: 18"



TOP ONLY

• CP40...42" Square Table Top Only

PEDESTAL BASE ONLY

- 2X20BAS... Dining Height Base only, 28.5"H
- 3X20BAS... Balcony Height Base only, 36.5"H
- 4X20BAS... Bar Height Base only, 40.5"H



TOP ONLY

• CT40...42" Square Table Top Only

LEGS ONLY

- 3730LEG... Coffee Height Legs only, 18"H
- 3850LEG... Dining Height Legs only, 29"H
- 38100LG... Balcony Height Legs only, 37"H
- 38000LG... Bar Height Legs only, 41"H



3_{YR}

3_{YR}

CP40...42" Square Table Top Only

80LB WEIGHTED PEDESTAL BASE ONLY

- 2P20BAS... Dining Height Base only, 28.5"H
- 3P20BAS... Balcony Height Base only, 36.5"H
- 4P20BAS... Bar Height Base only, 40.5"H

3_{YR}

3_{YR}



• CT60... 54" Round Table Top Only

LEGS ONLY

• 3730LEG... Coffee Height Legs only, 18"H • 3850LEG... Dining Height Legs only, 29"H

• 38100LG... Balcony Height Legs only, 37"H • 38000LG... Bar Height Legs only, 41"H



TOP ONLY

• CP60... 54" Round Table Top Only

120LB WEIGHTED PEDESTAL BASE ONLY

• 2P50BAS... Dining Height Base only, 29"H

 $\mathbf{3}_{\text{YR}}$

• 4P50BAS... Bar Height Base only, 41"H



TOP ONLY NEW!

3_{YR}

• **CT90...** 42"x84" Rect.Table Top Only

3_{YR}

PARSONS LEGS ONLY

• 5ML0LEG... Dining Height Legs only, 29"H

• 6ML0LEG... Balcony Height Legs only, 37"H

• 7ML0LEG... Bar Height Legs only, 41"H

ORIGINS TABLE TOP OPTIONS







A31 New Concrete

A32 Palermo

A33 Nordic



Symbol notates Dining table can be made ADA-Compliant using ADAO-PLG plugs shown on p.51

RECENT INSTALLATIONS







RECENT INSTALLATIONS









PROPER CARE, CLEANING & MAINTENANCE OF COMMERCIAL FURNITURE

Telescope Casual Furniture Inc. suggests allocating 1-2% of your original purchase price as an annual budget for repair and replacement parts. This includes touch up paint, slings/cushions, plastic plugs, bolts, arm caps, etc. Telescope Casual manufactures and supplies replacement parts directly from our factory. Most parts are inexpensive, easy to replace, and can greatly lengthen the lifespan of your furniture! The following document outlines suggested care and maintenance for Telescope Casual Furniture.

SLING MAINTENANCE:



- Slings should be cleaned once for every two months of use. For example, if furniture is used 12 months out of the year, we suggest cleaning (6) times.
- Slings should be cleaned prior to storage!
- To clean, simply use a dish soap and water mixture and hose or wipe off with clean water. Air dry in the sun! Stubborn or stuck stains can be cleaned using a bleach mixture (one cup of bleach per gallon of water). Scrub the affected area with a soft bristle brush, and wash off thoroughly. Please do not use power washers on sling. If the PSI is too high, you can tear the sling.

Why is cleaning sling important?

Slings are made from Vinyl Coated Polyester. Along with vinyl coating, there are UV inhibitors applied. When certain chemicals are left in contact with the coating (sunscreen, chlorine, soft drinks, etc.) it can degrade the coating and the UV inhibitors. This can lead to a higher rate of fading, and eventually a brittle feel to the sling. PVC sling is extremely durable and very minor care can make them look great for many years.

FRAME MAINTENANCE:



Structural

- We suggest a quarterly inspection of the frames, reviewing the structural components. Please make sure all bolts are secure and tighten any that may have loosened slightly.
- Check foot plugs and plastic bumpers as they receive heavy wear and tear on pool decks. Missing foot plugs, or plugs worn down to the frame can cause damage to the powdercoat finish and compromise the strength of the frame. If the chaise is off balance, it can stress the connection points and welds and cause frame failure.
- Allocating 1% of your budget to having extra parts on hand will help make maintenance of the furniture faster and easier.

Aesthetic;

- Powdercoat frames Cleaning of powdercoat is mostly cosmetic and there are no structural benefits. Soft scrub or similar nonabrasive products can remove scuff marks and scratches. Cleaning the frame will remove chemicals and the frame will retain high gloss finish longer.
- Touch-up paint is available to cover any deep abrasions that expose the raw aluminum. Aluminum when exposed is subject to corrosion and can lead to peeling or cracking. Touch up paint is your best remedy to avoid this!
- MGP frames can be cleaned via hose or low PSI pressure wash. MGP is not subject to corrosion.

CUSHION MAINTENANCE:



- Telescope cushions have a sleeve on the back that goes over the frame to keep it in place or Velcro tabs to secure the cushion to the frame. These are important to use, keeping the cushion in place. Improper wear can occur when cushions are not attached.
- Cushions should be cleaned once per two months of use. For example, if furniture is used 12 months out of the year, we suggest cleaning (6) times. Cushions should be cleaned prior to storage. Please follow similar cleaning instructions to Sling furniture.

Why is cleaning Cushions important?

Cushion are made from 100% solution dyed acrylic. There is some water and stain repellency, but this is a more absorbent material than PVC sling. Staining is more common if not cleaned.

UMBRELLAS MAINTENANCE:



Umbrellas must be close at the end of the workday. Umbrellas should remain closed in strong, sustained winds. All tables and
free-standing umbrella bases have thumb screws to tighten the umbrella pole and hold into space, these must always remain
tight. Failure to do so can cause the umbrella to be lifted by the wind and damage the frame or the table.

TABLE TOPS MAINTENANCE:



 Standard countertop cleaners and protectors can be used on table tops. Some of our table base options are weighted with 80+ pounds. Please use care and caution when moving tables with weighted bases. For more information contact your local Telescope Contract Furniture supplier or Contact the following:

NATIONAL SALES MANAGER

FACTORY & CORPORATE HEADQUARTERS

Matt Pisani 82 Church St. Granville, NY 12832 Phone (518) 642-1100 x367 MPisani@TelescopeCasual.com Telescope Casual Furniture, Inc. 82 Church Street Granville, NY 12832 Phone (518) 642-1100 Fax (518) 642-2536

LIMITED WARRANTY

For clarity in this Contract Catalog, we use the following terminology to indicate the contract warranty. **5yr** = 5 Year Contract Warranty. **3yr** = 3 Year Contract Warranty. **1yr** = 1 Year Contract Warranty.

Limited Warranty

Frames and Powder Coat: If your Telescope powder coat aluminum frame, marine grade polymer frame, or rustic polymer frame fails structurally during normal usage within the applicable warranty period (as defined below), we will repair or replace the frame without charge, parts and labor included. (In the case of discontinued models or finishes, we will replace the item with the closest comparable current model.) If Telescope agrees to have an authorized dealer make the repairs, a maximum labor charge must be agreed upon by both Telescope and the dealer before work can commence. Products covered by our frame warranty are identified in our catalog as either 15/5, 15/3, 15/1 or no identification at all. 15/5 indicates a frame warranty period of 15 years in residential use/5 years in contract use. 15/3 indicates a frame warranty period of 15 years in residential use/1 year in contract use. No indication indicates a frame warranty period of 1 year in residential use and that there is no frame warranty in contract use. All warranty periods commence on the date of purchase by the consumer or contract customer. Contract use includes any rental, business, commercial, institutional, or other non-residential use.

Marine Grade Polymer and Rustic Polymer materials used in our products are warranted against rot, cracking, splintering and decay for the length of the applicable warranty period defined above.

The powder coat finish on our powder coat aluminum frame furniture is warranted against peeling, cracking or blistering for a period of 3 years from the date of purchase. Failure of the powder coat finish due to abrasion, including abrasion caused by stacking the furniture against other furniture or scraping against other surfaces, is not covered by this warranty. Exposure to salt water or salt air may cause powder coat finishes to blister due to oxidization of the metal; such blistering and oxidization are not covered by this warranty. Fading, staining and scratching of marine grade polymer or rustic polymer surfaces is not covered by this warranty. Rusting of any steel or stainless steel components is not covered by this warranty.

The following products are not covered by our frame and powder coat warranties: table tops, umbrellas, umbrella bases, wood furniture, cushions, slings, straps, and folding aluminum furniture.

Non-Glass Table Tops: Non-glass table tops are warranted to be free from manufacturing defects for 3 years from date of purchase. Fading or staining of the table surface is not included under warranty. Tables must not be stored upside down.

Umbrella Bases: Umbrella frames and umbrella bases are warranted to be free of manufacturing defects for either 1 year or 3 years from the date of purchase, as identified in our catalog and price lists by the following indicators: **3/3** indicates 3 years in residential use/3 years in contract use; **1/1** indicates 1 year in residential use/1 year in contract use. Steel bases, if not properly maintained, will rust if the finish is scratched through to the metal. Rust is not covered under warranty. Umbrella covers/fabric are warranted to be free from manufacturing defects for 1 year from the date of purchase.

Wood Furniture, Cushions, Slings, and Folding Aluminum Furniture: Wood furniture, cushions, slings, and folding aluminum furniture are warranted to be free of manufacturing defects for 1 year from the date of purchase.

Vinyl Straps: Vinyl straps are warranted against breakage and gross discoloration for a period of 3 years from the date of purchase. In the case of breakage or gross discoloration (our judgment), replacement straps will be provided but labor is not included.

Fire Table Burner Warranty: The burner and control panel are warranted by the manufacturer to be free from defects in material and workmanship for a period of one year from its date of purchase. Please refer to the full warranty in the user manual included in the burner unit packaging.

Patio Heater Warranty: The burner and controls are warranted to be free of manufacturing defects for a period of one year from date of purchase. Bending or denting the aluminum deflector is not covered under warranty. Damage caused by the heater tipping over is not covered under warranty.

Other Warranty Limitations and Exclusions: The natural weathering of wood finishes, breakage of glass, fading, staining and mildewing of fabrics, slings and strapping, the compression of cushion fillings, the stretching of slings, and the rusting of umbrella bases or pedestal bases are not covered under our warranties. Warranty is void unless routine maintenance of product is performed, such as tightening of screws and bolts, regular care and cleaning.

Furniture Covers: Telescope Furniture covers are warranted to be free of manufacturing defects for one year from date of purchase. Furniture covers not made by Telescope Casual Furniture, Inc. could cause damage to the surface finish of our furniture. Such damage is not covered by this warranty.

Freeze or ice damage is not covered by our warranties. Furniture stored outside or in other cold storage should be drained of any water. If allowed to freeze inside the furniture, water can damage the tubing.

These warranties do not cover the failure of furniture caused by acts of God, accident, neglect, improper shipping or handling, or by unreasonable or abusive use, and these warranties are void if our care and maintenance instructions were not properly followed. Furniture used in a contract (commercial) setting is not warranted unless it is specifically designated for contract or commercial use in our catalog.

All warranties are to the original purchaser from authorized dealers only. Warranties are not transferable. Warranties are for repair, replacement or substitution only, in our sole discretion. **Warranty service of any kind does not extend the warranty period.**

THESE WARRANTIES ARE IN LIEU OF ANY OTHER WARRANTIES, EXPRESS OR IMPLIED, INCLUDING BUT NOT LIMITED TO, THE IMPLIED WARRANTIES OF MERCHANTABILITY AND FITNESS FOR A PARTICULAR PURPOSE. IN NO EVENT WILL TELESCOPE CASUAL FURNITURE, INC. BE LIABLE FOR INCIDENTAL OR CONSEQUENTIAL DAMAGES, EVEN IF IT HAD REASON TO KNOW IN ADVANCE THAT SUCH DAMAGES WERE POSSIBLE. THESE WARRANTIES GIVE YOU SPECIFIC LEGAL RIGHTS AND YOU MAY HAVE OTHER RIGHTS THAT VARY FROM JURISDICTION TO JURISDICTION. SOME JURISDICTIONS DO NOT ALLOW THE EXCLUSION OF IMPLIED WARRANTIES OR THE LIMITATION OF DAMAGES, SO THE ABOVE EXCLUSION AND LIMITATIONS MAY NOT APPLY TO YOU. IN THE EVENT THE WARRANTY EXCLUSIONS DO NOT APPLY TO YOU, THEN, WHERE LEGALLY PERMISSIBLE, SUCH WARRANTIES ARE LIMITED IN DURATION TO THE APPLICABLE WARRANTY PERIOD AND NO WARRANTIES APPLY AFTER THAT PERIOD.

How to Obtain Warranty Service: If you are a consumer, first go to an authorized Telescope dealer. If the dealer cannot resolve the issue, they must contact our Customer Service Department in writing at Telescope Casual Furniture, Inc., 82 Church Street, Granville, NY 12832 or email to warranty@TelescopeCasual.com, stating the problem, providing pictures and providing proof of purchase. A Return Merchandise Authorization Request Form will be sent to the dealer requesting details and giving instructions for returning items if necessary. If the Request is approved, the dealer will receive a Return Merchandise Authorization Number. No returns will be accepted without prior written authorization from our Customer Service Department. After authorization is received the furniture must be returned to us in proper packaging, freight prepaid, with the Return Merchandise Authorization Number clearly marked on the cartons. Telescope will cover the cost of shipping repaired or replacement items only to addresses within the contiguous 48 United States.

Shipping Policy

Warehousing Fees: Any retail or commercial order stored at the factory due to a delay caused by the customer is subject to warehousing fees at our discretion.

No portion of this publication may be reproduced or copied without the express written consent of Telescope Casual Furniture, Inc. O 2024 Telescope Casual Furniture, Inc. All rights reserved.



National Sales Manager

MATT PISANI 82 CHURCH STREET. GRANVILLE, NY 12832 (518) 642-1100 x367 MPisani@TelescopeCasual.com

Factory & Corporate Headquarters

82 Church Street Granville, New York 12832 USA (518) 642-1100 Fax (518) 642-2536

Proudly Made in the USA - Since 1903
FOR A FULL LIST OF CONTRACT SALES REPRESENTATIVES PLEASE VISIT: www.TelescopeContract.com